

Dell PowerEdge R730xd 10,000 Mailbox Resiliency Microsoft Exchange 2013 Storage Solution

Tested with ESRP – Storage Version 4.0 Tested Date: February 2015

Copyright © 2015 Dell Inc. All rights reserved. This product is protected by U.S. and international copyright and intellectual property laws. Dell and the Dell logo are trademarks of Dell Inc. in the United States and/or other jurisdictions. All other marks and names mentioned herein may be trademarks of their respective companies.

Table of Contents

1	Over	rview	5
	1.1	Disclaimer	5
2	Featu	ures	6
3	Solution Components		7
	3.1	Dell PowerEdge R730xd	7
	3.2	PowerEdge RAID Controller H730P Mini	8
4	Solu	tion Description	9
	4.1	Failure and Recovery Scenarios	10
	4.2	Storage Sizing	11
	4.3	Recommended Hardware Configuration	
5	Targ	jeted Customer Profile	14
	5.1	Tested User Profile	14
	5.2	Tested Deployment	14
	5.3	Best Practices	
	5.4	Backup Strategy	
6	Test Result Summary		
	6.1	Reliability	
	6.2	Storage Performance Test Result Report	
	6.2.1	Individual Server Metrics	
	6.2.1	L Aggregate Performance across all servers/DAGs Metrics	20
	6.3	Database Backup/Recovery Performance	21
	6.3.1	L Database Backup Test Result Report	
	6.3.2	2 Soft Recovery test Result Report	21
7	Con	clusion	22
8	Addi	itional Information	23
А	Perfo	ormance Test Result Report	24
	A.1	Server1	24
	A.2	Server 2	26
В	Stres	ss Test Result Report	29
	B.1	Server 1	29
	B.2	Server 2	

C Database Backup Test Result Report		base Backup Test Result Report	34
	C.1	Server 1	34
	C.2	Server 2	36
D	Soft F	Recovery test Result Report	37
	D.1	Server 1	37
	D.2	Server 2	39

1 Overview

This document provides information about Dell's storage solution for Microsoft Exchange Server. This solution is based on the *Microsoft Exchange Solution Reviewed Program (ESRP) – Storage program v4.0.* For any questions or comments regarding the contents of this document, see <u>Additional Information</u>.

The ESRP – Storage program was developed by Microsoft Corporation to provide a common storage testing framework for vendors to provide storage solutions for Microsoft Exchange Server. For more information about the Microsoft ESRP – Storage program, see <u>http://technet.microsoft.com/en-us/exchange/ff182054.aspx.</u>

This technical white paper discusses Dell's solution for 10,000 Exchange mailboxes with 3GB mailbox size supporting up to 150 messages per day in a three-copy DAG. The solution uses the Dell PowerEdge R730xd server for the Exchange mailbox server role and uses the internal storage of PowerEdge R730xd server for storing the Exchange mailbox databases and transaction logs.

1.1 Disclaimer

This document has been produced independently of Microsoft Corporation. Microsoft Corporation expressly disclaims responsibility for, and makes no warranty, express or implied, with respect to the accuracy of the contents of this document.

The information in this document represents the current view of Dell on the issues discussed as of the date of publication. Due to changing market conditions, it should not be interpreted to be a commitment on the part of Dell and cannot guarantee the accuracy of any information presented after the date of publication.

2 Features

This technical white paper describes a tested and validated storage solution for a 10,000 mailbox Exchange 2013 site-resilient environment using Database Availability Group (DAG). A DAG is a high-availability (HA) mechanism in Microsoft Exchange 2013 that supports multiple copies (up to 16) of Exchange database. There can be only one active copy of a given Exchange 2013 database at any given time. Mail clients access the active copy, and changes to the active copy are synchronized to the passive copies (including the copies located at remote sites) in the form of transaction logs. All hosts within a DAG are configured to be identical in terms of storage resources for Exchange 2013 databases and logs. The active and passive copies do not share any storage resources and reside on their own dedicated storage resources.

This mailbox resiliency solution includes a single DAG and three copies of each database, spanning two sites: Local and Remote. The local site has both database copies—active and passive—while the remote site has only a passive copy of the database. The tested environment simulates up to 10,000 users with 3 GB Mailbox size and 150 messages a day or 0.121 IO operations per second (IOPS) per user including a 20% IO headroom.

In this solution, the PowerEdge R730xd server with 3.5-inch drives is configured for the Mailbox Server role. The 3.5-inch chassis of PowerEdge R730xd server has a distinct configuration mode where four 3.5-inch drives could be placed in the internal hard-drive tray of the chassis with twelve 3.5-inch drives in the front of the chassis. Thus, PowerEdge R730xd server provides extra storage compared to PowerEdge R720xd server. Each PowerEdge R730xd server hosts one active copy of an Exchange 2013 database and transaction logs and one passive copy of the peer node's databases at the local site. Passive copies of databases for the local site are hosted at the remote site. Following are the major features of the server/storage system:

- Capable of hosting up to sixteen 3.5-inch Large Form Factor (LFF) SAS/Nearline (NL) SAS/SATA drives of up to 6 TB¹ including the four drives in the internal hard-drive tray (not used in this solution) of the chassis, plus two additional 2.5-inch disk drives in the back of the system (The 3.5-inch LFF configuration of the PowerEdge R730xd is used as part of this solution.); or up to twenty-six 2.5-inch Small Form Factor (SFF) SAS/NL SAS/SATA drives of up to 1.2 TB¹ capacity (including the two 2.5-inch back-accessible disk drives) Or up to eighteen 1.8-inch hard drives of up to 960GB in addition to eight 3.5-inch Large Form Factor drives
- Host-based RAID options with Dell PowerEdge RAID Controller H730P Mini

¹ This information is accurate as of the date written.

3 Solution Components

The solution employs Dell PowerEdge R730xd server/storage combination building blocks, which are capable of meeting the high performance requirements of messaging deployments. The solution is for up to 10,000 mailboxes of size 3GB each. The following subsections describe the hardware components that are part of this Exchange solution:



Figure 1 Dell PowerEdge R730xd 3.5-inch Server

3.1 Dell PowerEdge R730xd

Dell PowerEdge R730xd is a 2-socket, 2U, rack server with highly expandable memory, dense storage capacity and impressive I/O capabilities, PowerEdge R730xd server can readily handle data-intensive applications that require large storage capacity and I/O performance, such as email. It delivers the performance and availability required for mission-critical email and is a great hardware building block for midsize or large business.

The internal RAID controller enables a range of RAID levels for improved storage reliability, while the optional CacheCade feature caches the most frequently accessed data, boosting database performance. Following are the major features of the server or storage system:

- Intel Xeon processor E5-2600 product family
- Dual processor sockets
- With 24 slots, up to 768GB of Memory for RDIMMS and 1536GB for LRDIMMs
- Up to 96TB Maximum Raw Internal Storage
- Choice of chassis configuration with sixteen 3.5-inch LFF disk drives, twenty-four 2.5-inch SFF disk drives or eighteen 1.8-inch disk drives along with eight 3.5-inch LFF disk drives
- Front loading drive bays plus two 2.5-inch SFF back-accessible drives
- Integrated RAID support through PERC S130, H330, PERC H730, PERC H730P & External JBOD RAID support through PERC H830
- Six PCIe 3.0 expansion slots
- Choice of NIC technologies

• Dell OpenManage Essentials and Dell Management Console, Dell OpenManage Power Center and Dell OpenManage Connections

The PowerEdge R730xd chassis configured with the 3.5-inch large form factor drives is used as part of this solution. For more information, see <u>Dell PowerEdge R730xd Server product page</u>.

3.2 PowerEdge RAID Controller H730P Mini

PowerEdge RAID Controller (PERC) H730P Mini is used in the PowerEdge R730xd server that hosts the Exchange Server. PERC H730P Mini is the internal host-based RAID Controller cards from the PERC Series 8 family. These PERC cards, built on the LSI SAS-3 3108 dual-core PowerPC RAID-on-Chip (ROC), offer unmatched I/O performance for databases, applications, and streaming digital media environments.

Table 1 shows the technical specifications of PERC H730P Mini. For more information, see <u>Dell PowerEdge</u> <u>RAID Controller product page</u>.

Feature	Specification
Solution	Eight port internal SATA+SAS solution supporting up to 32 hard disk drives (HDDs) and solid-state drives (SSDs)
Physical dimension	167.6mm (6.6in) x 64.4mm (2.5-inch) (MD2 low profile)
Connectors	Two internal mini-SAS HD SFF8643
Device support	Up to 32 SAS or SATA devices
Host bus type	8-lane, PCI Express 3.0 compliant
Data transfer rate	Up to 12 Gb/s per port
SAS controller	LSISAS3108 dual-core PowerPC ROC
Cache size	2 GB
RAID management	Dell OpenManage Storage Services & Additional management through UEFI (HII) & CEM
Optional SSD optimization	Dell FastPath software: delivers high passive performance on SSD arrays

 Table 1
 Dell PowerEdge RAID Controller H730P Mini Technical Specifications

For more information about recommended hardware specifications, see Section 4.3.

4 Solution Description

In this solution, the PowerEdge R730xd server with 3.5-inch LFF drives is used as the Mailbox Server. PowerEdge R730xd server provides SAS-based internal storage with RAID. The solution uses twelve 3.5-inch LFF 7.2KRPM NL-SAS disks and back-accessible 2.5-inch disks drives in the following layout:

- Two back-accessible disk drives (in RAID 1 container) for the operating system plus application files and Exchange Transport database
- Ten disk drives (in five RAID 1 containers) for the Exchange database and its transaction logs
- One disk drive marked for Restore LUN
- One disk drive configured as a Global Hot-spare

The solution has a 3-copy DAG Layout with Exchange Servers distributed between two sites: Local and Remote. Each server node has 5-RAID 1 LUNs hosting one active and one passive database per LUN. Each of these databases hosts 500 users with 3GB mailbox size each. Thus, a single server can accommodate 2,500 users during normal operating conditions. Four such servers placed in the local site provide Exchange Mailbox Services for 10,000 users. The mailbox user profile that was tested had 150 messages per day or 0.121 IOPS per user, which included a 20% IO overhead.

Figure 2 represents the distribution of database copies across the DAG members. It shows a 3-copy DAG site resilient solution with Exchange Servers hosted at both local and remote site. The local site has one active and one passive copy of each database. The remote site holds one passive copy of each database. If a server fails in the local site, the databases are activated on the surviving hosts to provide mailbox service continuity. In case of a local site failure, the databases are activated in the remote site to provide the Exchange Server service.

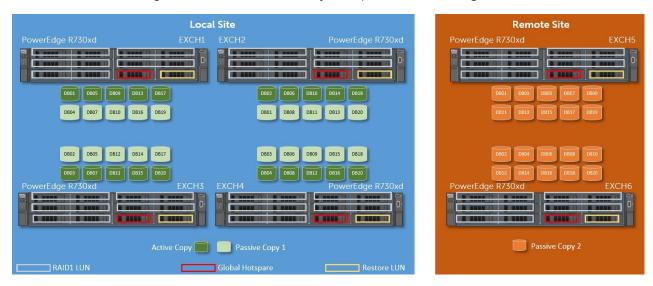


Figure 2 Database Availability Group architectural diagram

4.1 Failure and Recovery Scenarios

Figure 2 shows the logical diagram of the solution on the local site and remote site. There are four servers on the local site and two servers on the remote site. A single server failure on the local site activates the passive copies of the impacted databases. If there is a complete site failure, then the remote passive copies get activated, and the users connect to their databases on the remote site. This is shown in Figure 3. The condition considered and simulated here is a worst-case failure wherein the local site is completely unavailable and all the databases are activated on the remote site. Thus, each host is designed in a way that any two servers are capable of holding the entire load. Each server is capable of handling the load for 5,000 users. Therefore, with two servers, all 10,000 users can be managed without compromising on the performance.



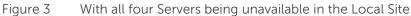


Figure 4 represents the database distribution across servers. The <u>Microsoft Exchange 2013 Server Role</u> <u>Requirements Calculator</u> can be used to derive the database distribution including the active and passive copies across servers located both in local and remote sites. The database distribution follows a particular pattern to ensure that, if a server fails, the passive copies are activated on the remaining host such that the load on each of the host machine is evenly distributed.

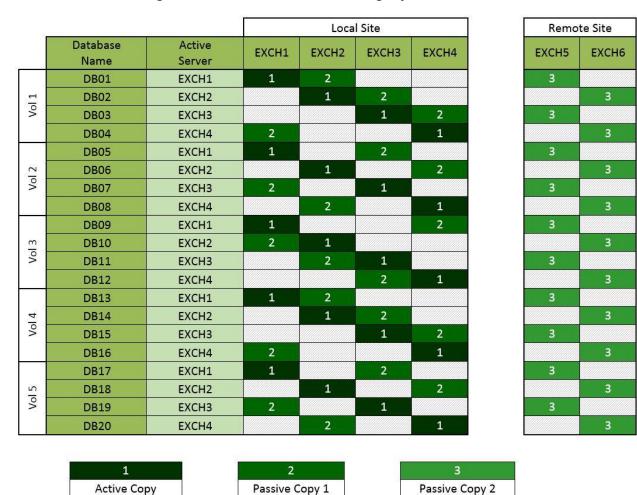


Figure 4 Database/Transaction Log Layout across servers in DAG

4.2 Storage Sizing

The Storage sizing process includes the type of RAID, type of disk drives and number of disk drives both from capacity and IOPS perspective. Selecting the right storage is crucial in achieving a balance between cost and performance. The storage design also depends on the actual size of mailbox on the disk drive, content indexing space, and log space required.

<u>Microsoft Exchange 2013 Server Role Requirements Calculator</u> can be used to derive the required IOPS for a particular user profile. Figure 5 shows the Mailbox Calculator output for 10,000 users with 150 messages per

day profile. The recommended IOPS per server is 603. Microsoft Exchange Jetstress tools verify if the storage subsystem meets the targeted IOPS requirement. For more information, see <u>Section 5</u>.

Figure 5 Recommended IOPS from the Microsoft Exchange 2013 Server Role Requirements Calculator

Host IO and Throughput Requirements	/ Database	/ Server	/ DAG	/ Environment
Total Database Required IOPS	60	603	3618	3618
Total Log Required IOPS	13	129	774	774
Database Read I/O Percentage	60%			
Background Database Maintenance Throughput Requirements	1.0 MB/s	10 MB/s	60 MB/s	60 MB/s

4.3 Recommended Hardware Configuration

Based on the solution requirements described in the earlier sections, Table 2 and Table 3 provide more information about the server and storage configuration. The firmware and driver versions are also provided for the tested solution.

Microsoft Exchange Server System	Dell PowerEdge R730xd Server with 3.5" HDD Chassis
CPU	2 × Intel Xeon E5-2683 v3 processor with 14-cores
Memory	Up to 192 GB DDR4
NIC	Broadcom NetXtreme II
RAID Controller	Dell PowerEdge RAID Controller H730P Mini Firmware version: 25.2.1.0037 Storport Driver Version 6.3.9600.16384 Driver version 6.602.07.00
Internal Disks	2 x 1.2 TB SAS 2.5-inch 10K RPM disk drives (Operating System and Application)

Table 2Exchange Server Configuration

Table 3	Storage S	Subsystem	configuration

Storage System	Dell PowerEdge R730xd Internal 3.5-inch drives
Disks	 12 x 6 TB 7.2K RPM NL-SAS 3.5-inch disk: 10 x 6 TB 7.2K RPM NL-SAS 3.5-inch drive in 5 x RAID 1 (for DB and Log) 1 x 6 TB 7.2K RPM NL-SAS 3.5-inch drive (for Restore LUN) 1 x 6 TB 7.2K RPM NL-SAS 3.5-inch drive (for Global Hot-spare)

RAID Controller	Dell PowerEdge RAID Controller H730P Mini (Firmware version: 25.2.1.0037)
-----------------	---

5 Targeted Customer Profile

This solution is intended for midsize to large organizations hosting up to 10,000 Exchange 2013 mailboxes. The configuration used for testing was as follows:

- Number of mailboxes: 10,000
- Number of sites: 2 (Local & Remote)
- Number of servers in each site: 4 in Local and 2 in Remote
- User IO profile: 150 messages sent and received or 0.121 IOPS per mailbox (This includes 20% IO overhead factor.)
- 3 GB Mailbox quota per mailbox
- 24x7 Background Database Maintenance enabled
- Data Availability Group (DAG) for Mailbox Resiliency (3 copies simulated-1 Active, 2 Passive)

5.1 Tested User Profile

The tested user profile had 0.121 IOPS per user with a 3 GB mailbox size. This equates to 150 messages (sent or received) per mailbox per day and accounts for an additional 20% I/O overhead. Additional applications such as certain mobile messaging applications can increase the IOPS profile of a user by three or four times.

5.2 Tested Deployment

The tested deployment simulated a failure scenario where up to four members of the local site were completely unavailable and the passive copies on the surviving DAG members at the remote site were activated to provide mailbox service continuity. Therefore, the IOPS simulated 5,000 mailboxes on the same Exchange 2013 Server. The target IOPS for the given profile was 603. The achieved IOPS was 923— much higher than the target—and the solution still maintained read and write latencies well within the recommended thresholds. The following tables summarize the testing environment:

Feature	Specification
Number of Exchange mailboxes simulated	10,000 (at 3 GB mailbox size each)
Number of Database Availability Groups (DAGs)	1
Number of Sites	2 (Local and Remote)

 Table 4
 Simulated Exchange Configuration

Feature	Specification
Number of servers/DAG	6 (4 Local and 2 Remote) (2 Tested)
Number of active mailboxes/server	2,500 (during normal operations) & 5,000 (during site failure)
Number of databases/server	10 (5 active, 5 passive)
Number of copies/database	3 (2 in Local and 1 in remote site)
Number of mailboxes/database	500
Simulated profile: IOPS/mailbox	0.121 (150 messages/day) This includes 20% IO overhead factor
Database/Log LUN size	5588GB
Number of LUNs per server	5
Number of DBs per LUN	2 (one active, one passive)
Background database maintenance (BDM)	Tested with BDM enabled
Total database size for performance testing	1860GB per DB 36.33TB total
% storage capacity used by Exchange database	36.33 TB / 54.57 TB 66.58%

Feature	Specification
Storage connectivity (Fiber Channel, SAS, SATA, iSCSI)	SAS
Storage model and OS/firmware revision	Dell PowerEdge R730xd with PERC H730P Mini Firmware 6.3.9600.16384
Storage cache	2 GB- PERC H730P Mini
Number of storage controllers	1
Number of storage ports	2 (Two internal mini-SAS HD SFF8643)
Maximum bandwidth of storage connectivity to host	12Gb/s per port
Switch type/model/firmware revision	NA
HBA model and firmware	H730P Mini Firmware 21.2.1.0037
Number of HBA's/host	1
Host server type	Dell PowerEdge R730xd 2 x Intel Xeon processor 192 GB RAM
Total number of disks tested in solution	20 (10 per server)
Maximum number of spindles can be hosted in the storage	12 x 3.5" and 2 x 2.5" per Dell PowerEdge R730xd server

Table 5	Storage and	Server Hardware

Table 6	Storage and	Server Software

Feature	Specification
HBA driver	PERC H730P SAS-RAID 6.602.7.0
HBA QueueTarget Setting	N/A
HBA QueueDepth Setting	N/A
Multi-Pathing	N/A

Host OS	Windows Server 2012 R2 Datacenter X64 Edition
ESE.dll file version	15.00.0995.021
Replication solution name/version	N/A

 Table 7
 Storage Disk Configuration (Mailbox Store Disks)

Feature	Specification
Disk type, speed and firmware revision	DELL 7.2K 3.5" RPM 6 TB NL-SAS Model – ST6000NM0034
Raw capacity per disk (TB)	6 ТВ
Number of physical disks in test	20 (10 per Server)
Total raw storage capacity (TB)	120 TB(60 TB per Server)
Raid level	RAID 1 pairs
Number of disks per LUN	2
Total formatted capacity	5588 GB per LUN 54.57 TB total
Storage capacity utilization	54.57/120=45.47% Formatted capacity/Total raw capacity
Database capacity utilization	36.33 TB / 54.57 TB=66.58% Database size / Total formatted capacity

5.3 Best Practices

Exchange Server 2007, 2010 and 2013 overcome the memory limitations of earlier Exchange versions by providing support as a 64-bit application. On Windows Server 2012 x64 Edition, about 4TB of addressable memory is available for kernel mode and user mode applications. Both the application and kernel have sufficient memory for operations, allowing the Extensible Storage Engine (ESE) in Exchange Server 2013 to utilize more memory to buffer data pages. The result is a reduction in the number of I/O, specifically the read operations required to the disk subsystem. The total number of database disk I/O operations for a given user load depends on the available system memory. For a given load, the total database disk I/O operations required per second (IOPS) decreases over a period with increase in system memory. This decrease in database IOPS is primarily caused by a decrease in database reads.

Even with the decrease in database IOPS using larger server memory, it is essential to size the Exchange Storage subsystem accurately to make sure that there are no I/O bottlenecks from an IOPS and disk latency perspective. The disk subsystem should be capable of supporting both the capacity and I/O throughput demands of the application. The following best practices are recommended to improve the I/O subsystem performance:

- For Exchange 2013 database, it is recommended that the size of elements within a RAID stripe be set to 512K for best performance.
- Windows NTFS allocation unit size for Exchange 2013 database partitions should be set to 64K for best performance. If log partitions are separated from the database, the default allocation unit size should be used. While formatting the windows partitions, GUID partition table (GPT) should be used.
- Average database read latencies (Avg. Disk sec/Read) should not exceed 20ms. Exchange Server 2013 storage latencies are most often related to the number of disk drives available for a given workload. Windows Performance Monitor may be used to monitor Exchange Server 2013 database counters.
- Sharing Exchange 2013 storage resources with other applications may negatively affect the performance of Exchange 2013 deployment. Therefore, sharing the spindles hosting the Exchange Database and log with any other application or operating system is not recommended.

For Exchange 2013 best practices on storage design, see: <u>http://technet.microsoft.com/en-us/library/ee832792(v=exchg.150).aspx</u>

5.4 Backup Strategy

To protect email data from potential disasters, having a well designed and implemented backup solution is critical. Depending on environmental requirements, different backup strategies may be implemented, such as backup to tape or LAN/SAN-based backup. In this solution, DAG is used to maintain a passive database copy on a separate storage system. This passive copy of the database may be used to back up to tape or disk drive.

The log replay test was used to measure the maximum rate at which the log files can be replayed on the passive copies. This is used to determine the restore times and also the database write throughput that can be achieved during a log recovery.

6 Test Result Summary

This section provides a high-level summary of the test data from Microsoft Exchange Jetstress as part of the ESRP requirements and the link to the detailed HTML reports, which are generated by the ESRP testing framework.

6.1 Reliability

Reliability tests run for 24 hours and the goal is to verify if the storage can handle a high I/O load for a long period. After the stress test, both log and database files are analyzed for integrity to make sure that there is no database/log corruption.

The following list provides an overview of any errors reported during testing.

- Any errors reported in the saved event log file? No
- Any errors reported in during the database and log checksum process? No

6.2 Storage Performance Test Result Report

The storage performance test is designed to exercise the storage with maximum sustainable Exchange I/O for four hours. The test shows how long it takes the storage to respond to an I/O under load. The data here is the sum of all of the logical disks I/O's and average of all the logical disks I/O latency in the four hour test duration. The achieved IOPS was around 923.

As part of the ESRP framework, the Stress Test was also performed. The duration of the test was 24 hours with a target IOPS of 0.121 per user or 603 IOPS per server. The achieved IOPS was around 921 per server. This was well above the target IOPS. The Stress Test Result Report

6.2.1 Individual Server Metrics

Table 8 shows the sum of I/O across Mailbox databases and the average latency across all databases on a per server basis.

Table 8 Individual Server Metrics Server 1:

Database I/O	
Target Disk Transfers/sec	605
Database Disks Transfers/sec	927.143
Database Disks Reads/sec	643.395
Database Disks Writes/sec	283.749
Average Database Disk Read Latency (ms)	14.99

Database I/O	
Average Database Disk Write Latency (ms)	1.46
Transaction Log I/O	
Log Disks Writes/sec	65.687
Average Log Disk Write Latency (ms)	0.1035

Server 2:

Database I/O	
Target Disk Transfers/sec	605
Database Disks Transfers/sec	919.308
Database Disks Reads/sec	638.379
Database Disks Writes/sec	280.931
Average Database Disk Read Latency (ms)	15.15
Average Database Disk Write Latency (ms)	1.36
Transaction Log I/O	
Log Disks Writes/sec	65.884
Average Log Disk Write Latency (ms)	0.1413

6.2.1 Aggregate Performance across all servers/DAGs Metrics

Table 9 shows the aggregated results of I/O across servers in solution and the average latency across all servers in solution.

Database I/O	
Database Disks Transfers/sec	1846.451
Database Disks Reads/sec	1281.774
Database Disks Writes/sec	564.68
Average Database Disk Read Latency (ms)	15.07
Average Database Disk Write Latency (ms)	1.41

 Table 9
 Aggregated Performance Metrics across all Servers

Database I/O	
Transaction Log I/O	
Log Disks Writes/sec	131.571
Average Log Disk Write Latency (ms)	0.1224

6.3 Database Backup/Recovery Performance

There are two test reports in this section. The database backup test measures the sequential read rate of the database files, and the soft recovery test measures the recovery/replay performance (playing transaction logs in to the database).

6.3.1 Database Backup Test Result Report

6.3.2

The test is to measure the maximum rate at which databases could be backed up through VSS. The following table shows the average rate for a single database file:

Table 10Database Backup Test Metrics

MB read/sec per database	190.73
MB read/sec total per server	1907.3

6.3.3 Soft Recovery test Result Report

The test is to measure the maximum rate at which the log files can be played on the passive copies. The following table shows the average rate for 505 log files played in a single storage group. Each log file is 1 MB in size.

Table 11 Soft Recovery Test metrics

Average number of log files played	505
Average time to play one Log file (sec)	2.738

7 Conclusion

This ESRP document presents a tested and validated Exchange solution for 10,000 mailboxes with 3GB mailbox size supporting up to 150 messages per day in a three-copy DAG. The solution uses the Dell PowerEdge R730xd server for the Exchange mailbox server role and uses the internal storage of PowerEdge R730xd for storing the Exchange mailbox databases and transactional logs.

Testing was carried out as part of the ESRP test framework using Microsoft Exchange Server 2013 Jetstress. The test results showed that the proposed solution is more than capable of delivering the IOPS and meeting the capacity requirements to support 10,000 mailboxes with the set mailbox profile.

This document is developed by storage solution providers and reviewed by the Microsoft Exchange Product team. The test results/data presented in this document are based on the tests introduced in the ESRP test framework. Customers should not quote the data directly for pre-deployment verification. It is still necessary to go through the exercises to validate the storage design for a specific customer environment.

The ESRP program is not designed to be a benchmarking program and the tests are not designed to obtain the maximum throughput for a given solution. Rather, the tests focus on obtaining recommendations from vendors for Exchange application. The data presented in this document should not be used for direct comparisons among solutions.

8 Additional Information

- 1. **Dell.com/support** is focused on meeting customer requirements with proven services.
- 2. **DellTechCenter.com** is an IT Community where you can connect with Dell Customers and Dell employees for sharing knowledge, best practices and information about Dell products and installations.
- 3. Referenced or recommended Dell publications:
 - a. <u>Dell Unified Communications and Collaboration website</u>
 - b. Dell PowerEdge R730xd
 - c. <u>Dell PowerEdge RAID Controller (PERC) H730P User Guide</u>

A Performance Test Result Report

A.1 Server1

Microsoft Exchange Jetstress 2013

Performance Test Result Report

Test Summary	
Overall Test Result	Pass
Machine Name	EXCH1
Test Description	EXchange Mailbox Profile Test Host: EXCH1 12*6TB 7.2KRPM NL-SAS 5 RAID1 Volumes for Exchange 1 RAID1 Volume for OS 1 RAID0 Volume for RestoreLUN, 1 HotSpares5000 users, 150 messages a day and 3GB Mailbox Size
Test Start Time	2/23/2015 2:56:01 PM
Test End Time	2/23/2015 7:00:14 PM
Collection Start Time	e 2/23/2015 2:59:55 PM
Collection End Time	2/23/2015 6:59:54 PM
Jetstress Version	15.00.0775.000
ESE Version	15.00.0995.021
Operating System	Windows Server 2012 R2 Datacenter (6.2.9200.0)
Performance Log	C:\Ajith\ESRP Runs\EXCH1\21T-4hrs\Performance 2015 2 23 14 56 22.blg

Database Sizing and Throughput

Achieved Transactional I/O per Secon	d 927.143
Target Transactional I/O per Second	605
Initial Database Size (bytes)	16218207551488
Final Database Size (bytes)	16222619959296
Database Files (Count)	10

Jetstress System Parameters	
Thread Count	21
Minimum Database Cache	320.0 MB
Maximum Database Cache	2560.0 ME
Insert Operations	40%
Delete Operations	20%
Replace Operations	5%
Read Operations	35%
Lazy Commits	70%
Run Background Database Maintenand	e True
Number of Copies per Database	3

Database Configur	ation
Instance7704.1	Log path: C:\VOL1\Log\Log-DB01 Database: C:\VOL1\Database\DB01\Jetstress001001.edb
Instance7704.2	Log path: C:\VOL1\Log\Log-DB02 Database: C:\VOL1\Database\DB02\Jetstress002001.edb
Instance7704.3	Log path: C:\VOL2\Log\Log-DB03 Database: C:\VOL2\Database\DB03\Jetstress003001.edb
Instance7704.4	Log path: C:\VOL2\Log\Log-DB04 Database: C:\VOL2\Database\DB04\Jetstress004001.edb
Instance7704.5	Log path: C:\VOL3\Log\Log-DB05 Database: C:\VOL3\Database\DB05\Jetstress005001.edb
Instance7704.6	Log path: C:\VOL3\Log\Log-DB06 Database: C:\VOL3\Database\DB06\Jetstress006001.edb
Instance7704.7	Log path: C:\VOL4\Log\Log-DB07 Database: C:\VOL4\Database\DB07\Jetstress007001.edb
Instance7704.8	Log path: C:\VOL4\Log\Log-DB08 Database: C:\VOL4\Database\DB08\Jetstress008001.edb
Instance7704.9	Log path: C:\VOL5\Log\Log-DB09 Database: C:\VOL5\Database\DB09\Jetstress009001.edb

Instance7704.10 Log path: C:\VOL5\Log\Log-DB10 Database: C:\VOL5\Database\DB10\Jetstress010001.edb

MSExchange Database ==> Instances	I/O Database Reads Average Latency (msec)	I/O Database Writes Average Latency (msec)	I/O Database Reads/sec	I/O Database Writes/sec	I/O Database Reads Average Bytes	Average Bytes	I/O Log Reads Average Latency (msec)	I/O Log Writes Average Latency (msec)	I/O Log Reads/sec	I/O Log Writes/sec	I/O Log Reads Average Bytes	I/O Log Writes Average Bytes
Instance7704.1	14.742	2.024	64.278	28.248	32920.606	34260.220	0.000	0.103	0.000	6.533	0.000	20484.593
Instance7704.2	15.386	2.042	64.387	28.549	32924.708	34243.047	0.000	0.108	0.000	6.635	0.000	20333.586
Instance7704.3	14.837	1.790	64.448	28.481	32916.266	34236.897	0.000	0.102	0.000	6.568	0.000	20300.485
Instance7704.4	15.266	1.797	64.498	28.532	32907.742	34250.887	0.000	0.101	0.000	6.581	0.000	20379.070
Instance7704.5	15.601	1.450	64.173	28.155	32914.477	34262.433	0.000	0.106	0.000	6.552	0.000	20392.964
Instance7704.6	15.120	1.465	64.389	28.425	32910.571	34243,412	0.000	0.104	0.000	6.554	0.000	20439.204
Instance7704.7	15.166	1.131	64.373	28.357	32899.841	34248.663	0.000	0.106	0.000	6.533	0.000	20433.310
Instance7704.8	15.650	1.131	64.243	28.296	32913.707	34257.245	0.000	0.103	0.000	6.562	0.000	20516.627
Instance7704.9	13.852	0.885	64.359	28.388	32920.134	34256.188	0.000	0.102	0.000	6.573	0.000	20448.698
Instance7704.10	14.301	0.886	64.247	28.318	32916.052	34254.022	0.000	0.100	0.000	6.596	0.000	20364.880

Background Database Maintenance I/O Performance –

MSExchange Database ==> Instances	Database Maintenance IO Reads/sec	Database Maintenance IO Reads Average Bytes
Instance7704.1	8.836	261827.579
Instance7704.2	8.753	261840.739
Instance7704.3	8.823	261869.660
Instance7704.4	8.762	261861.234
Instance7704.5	8.747	261913.476
Instance7704.6	8.819	261825.965
Instance7704.7	8.820	261855.415
Instance7704.8	8.748	261860.829
Instance7704.9	8.859	261865.461
Instance7704.10	8.801	261846.094

Log Replication I/O Performance

MSExchange Database ==>	Instances I/O Log Reads	/sec I/O Log Reads Average Bytes
Instance7704.1	1.142	214578.944
Instance7704.2	1.150	213606.899
Instance7704.3	1.136	212148.832
Instance7704.4	1.144	212148.832
Instance7704.5	1.139	211905.821
Instance7704.6	1.141	210690.764
Instance7704.7	1.140	212866.072
Instance7704.8	1.146	214328.562
Instance7704.9	1.145	212877.866
Instance7704.10	1.146	211419.798

Total I/O Performance												
MSExchange Database ==> Instances	I/O Database Reads Average Latency (msec)	I/O Database Writes Average Latency (msec)	I/O Database Reads/sec	I/O Database Writes/sec	I/O Database Reads Average Bytes	I/O Database Writes Average Bytes	I/O Log Reads Average Latency (msec)	I/O Log Writes Average Latency (msec)	I/O Log Reads/sec	I/O Log Writes/sec	I/O Log Reads Average Bytes	I/O Log Writes Average Bytes
Instance7704.1	14.742	2.024	73.114	28.248	60585.828	34260.220	0.631	0.103	1.142	6.533	214578.944	20484.593
Instance7704.2	15.386	2.042	73.140	28.549	60318.924	34243.047	0.632	0.108	1.150	6.635	213606.899	20333.586
Instance7704.3	14.837	1.790	73.271	28.481	60486.495	34236.897	0.544	0.102	1.136	6.568	212148.832	20300.485
Instance7704.4	15.266	1.797	73.260	28.532	60290.817	34250.887	0.563	0.101	1.144	6.581	212148.832	20379.070
Instance7704.5	15.601	1.450	72.920	28.155	60383.678	34262.433	0.727	0.106	1.139	6.552	211905.821	20392.964
Instance7704.6	15.120	1.465	73.208	28.425	60488.279	34243.412	0.740	0.104	1.141	6.554	210690.764	20439.204
Instance7704.7	15.166	1.131	73.193	28.357	60489.928	34248.663	0.639	0.106	1.140	6.533	212866.072	20433.310
Instance7704.8	15.650	1.131	72.990	28.296	60351.934	34257.245	0.656	0.103	1.146	6.562	214328.562	20516.627
Instance7704.9	13.852	0.885	73.218	28.388	60620.922	34256.188	0.235	0.102	1.145	6.573	212877.866	20448.698
Instance7704.10	14.301	0.886	73.048	28.318	60497.863	34254.022	0.157	0.100	1.146	6.596	211419.798	20364.880

Host System Performance

Counter	Average	Minimum	Maximum
% Processor Time	0.123	0.048	0.195
Available MBytes	184569.249	184543.000	184660.000
Free System Page Table Entries	16477130.327	16476079.000	16477487.000
Transition Pages RePurposed/see	0.000	0.000	0.000
Pool Nonpaged Bytes	149539145.219	149479424.000	149610496.000
Pool Paged Bytes	142501255.215	142303232.000	142561280.000
Database Page Fault Stalls/sec	0.000	0.000	0.000

Test Log
2/23/2015 2:56:01 PM Preparing for testing
2/23/2015 2:56:11 PM Attaching databases
2/23/2015 2:56:11 PM Preparations for testing are complete.
2/23/2015 2:56:11 PM Starting transaction dispatch
2/23/2015 2:56:11 PM - Database cache settings: (minimum: 320.0 HB, maximum: 2.5 GB) 2/23/2015 2:56:11 PM - Database fully threeholder, (fatt: 35.6 HB, socies) 1.2 HB, (fatt: 35.6 HB, socies
2/23/2015 2:55:11 PM - Database real length thresholds: (kart: 2-5.6 MB; kop: 51.2 MB) 2/23/2015 2:55:22 PM - Database real length thresholds: (kart: 2-5.6 MB; kop: 51.2 MB) 2/23/2015 2:55:22 PM - Database real length thresholds: (kart: 2-5.6 MB; kop: 51.2 MB)
2/23/2012 2:00-22 PT - Database redulateiny direstindus (verage: 20 mise/vredu), miseminer 100 mise/vredu). 2/23/2015 2:56-22 PM - Log write latency thresholds: (verage: 20 mise/vredu), miseminer 20 mise/vredu).
2/23/2015 2:56:24 PM Operation mix: Sessions 21. Inserts 40%, Deletes 20%, Replaces 5%, Reads 35%, Lazy Commits 70%.
2/23/2015 2:56:24 PM Performance logging started (interval: 15000 ms).
2/23/2015 2:56:24 PM Attaining prerequisites:
2/23/2015 2:59:55 PM \MSExchange Database(JetstressWin)\Database Cache Size, Last: 2420179000.0 (lower bound: 2415919000.0, upper bound: none)
2/23/2015 6:59:56 PM Performance logging has ended.
2/23/2015 6:59:56 PM - Jethitrop batch transaction stats: 31429, 31429, 31429, 31429, 31428, 3148, 3148, 3148, 3148, 3148, 3148, 3148, 3148, 3148, 31
2/23/2015 0:59:50 PM Displacting Transactoris sense. 2/23/2015 0:59:56 PM Shutting down databases
2/23/2015 / 0.53 of m - Shading upon Galaciases 2/23/2015 / Shading upon Galaciases 2/23/2015 / Shading upon Galaciases 2/23/2015 / Shading upon Galaciases
Instance????? Compress/ instance????? Compress/ instance????? Compress/ instance????? Compress/ instance????? Compress/ instance????? Compress/ instance?????
2/23/2015 7:00:14 PM C:\Alith\ESRP Runs\EXCH1\21T-4hrs\Performance 2015 2 23 14 56 22.blg has 972 samples.
2/23/2015 7:00:14 PM Creating test report
2/23/2015 7:00:23 PM Instance7704.1 has 14.7 for I/O Database Reads Average Latency.
2/23/2015 7:00:23 PM Instance7704.1 has 0.1 for I/O Log Writes Average Latency.
2/23/2015 7:00:23 PM Instance7704.1 has 0.1 for I/O Log Reads Average Latency.
2/23/2015 7:00:23 PM - instance7704; Abs 15,4 for 1/O Database Reads Average Latency. 2/23/2015 7:00:23 PM - instance7704; Abs 01,6 I/O Log Writes Average Latency.
2/23/2015 7:00:23 PM Instance7/04.2 hts 0.1 for 1/0 Log Writes Average Latency.
2/23/2015 7:00:23 PM - Instance/70-1: has 14.8 for I/O Database Reads Average Latency.
2/23/2015 7:00:23 PM Instance7704.3 has 0.1 for I/O Log Writes Average Latency.
2/23/2015 7:00:23 PM Instance7704.3 has 0.1 for I/O Log Reads Average Latency.
2/23/2015 7:00:23 PM Instance7704.4 has 15.3 for I/O Database Reads Average Latency.
2/23/2015 7:00:23 PM Instance7704.4 has 0.1 for I/O Log Writes Average Latency.
2/23/2015 7:00:23 PM Instance7/04.4 has 0.1 for I/O Log Reads Average Latency.
2/23/2015 7:00:23 PM - Instance7704.5 has 15.6 for I/O Database Reads Average Latency. 2/23/2015 7:00:23 PM - Instance7704.5 has 01.6 for I/O Database Average Latency.
2/23/2015 7:00:23 PH ~ Instance/704.5 hts 0.1 for 1/0 cby Writes Average Latency.
/2/3/2015 7:00:23 PM - Instance/704.6 has 15.1 for I/O Database Reads Average Latency.
2/23/2015 7:00:23 PM Instance7704.6 has 0.1 for I/O Log Writes Average Latency.
2/23/2015 7:00:23 PM Instance7704.6 has 0.1 for I/O Log Reads Average Latency.
2/23/2015 7:00:23 PM Instance7704.7 has 15.2 for I/O Database Reads Average Latency.
2/23/2015 7:00:23 PM Instance7704.7 has 0.1 for I/O Log Writes Average Latency.
2/23/2015 7:00:23 PM Instance7704.7 has 0.1 for I/O Log Reads Average Latency.
2/23/2015 7:00:23 PM - Instance7704.8 has 15.6 for I/O Database Reads Average Latency. 2/23/2015 7:00:23 PM - Instance7704.8 has 01.6 for I/O Log Writes Average Latency.
2/23/2015 7:00:23 PM Instance/704, bits 0.1 for 1/0 tog Writes Average Latenty. 2/23/2015 7:00:23 PM Instance/704, bits 0.1 for 1/0 tog Reds Average Latenty.
2/23/2015 / 30/23 PH - Indeate/7/4/6 files 0.1 for 1/2 Gig Resus Average Latency.
2/23/2015 7:00:23 PM Instance7704.9 has 0.1 for I/O Log Writes Average Latency.
2/23/2015 7:00:23 PM Instance7704.9 has 0.1 for I/O Log Reads Average Latency.
2/23/2015 7:00:23 PM Instance7704.10 has 14.3 for I/O Database Reads Average Latency.
2/23/2015 7:00:23 PM Instance7704.10 has 0.1 for I/O Log Writes Average Latency.

2/23/2015 7:00:23 PM -- Instance7704.10 has 0.1 for I/O Log Writes Average Latency. 2/23/2015 7:00:23 PM -- Instance7704.10 has 0.1 for I/O Log Reads Average Latency. 2/23/2015 7:00:23 PM -- Test has 0 Maximum Database Page Fault Stalls/sec. 2/23/2015 7:00:23 PM -- The test has 0 Database Page Fault Stalls/sec samples higher than 0. 2/23/2015 7:00:23 PM -- <u>C:\Aiith\ESRP Runs\EXCH1\21T-4hrs\Performance 2015 2 23 14 56 22.xml</u> has 957 samples queried.

A.2 Server 2

Microsoft Exchange Jetstress 2013

Performance Test Result Report

Test Summary	
Overall Test Result	Pass
Machine Name	EXCH2
Test Description	Exchange Mailbox Profile Test Host: EXCH2 12 [*] 6TB 7.2KRPM NL-SAS 5 RAID1 Volumes for Exchange 1 RAID1 Volume for OS 1 RAID0 Volume for RestoreLUN, 1 HotSpares5000 users, 150 messages a day and 3GB Mailbox Size
Test Start Time	2/23/2015 2:57:57 PM
Test End Time	2/23/2015 7:02:15 PM
Collection Start Time	2/23/2015 3:01:56 PM
Collection End Time	2/23/2015 7:01:51 PM
Jetstress Version	15.00.0775.000
ESE Version	15.00.0995.021
Operating System	Windows Server 2012 R2 Datacenter (6.2.9200.0)
Performance Log	C:\Ajith\ESRP Runs\EXCH2\21T-4hrs\Performance 2015 2 23 14 58 19.blg

Database Sizing and Throughput

Achieved Transactional I/O per Second	d 919.308
Target Transactional I/O per Second	605
Initial Database Size (bytes)	16153489440768
Final Database Size (bytes)	16157901848576
Database Files (Count)	10

Jetstress System Parameters

Thread Count	21
Minimum Database Cache	320.0 MB
Maximum Database Cache	2560.0 MB
Insert Operations	40%
Delete Operations	20%
Replace Operations	5%
Read Operations	35%
Lazy Commits	70%
Run Background Database Maintenance	True
Number of Copies per Database	3

Database Configuration

Instance5980.1	Log path: C:\VOL1\Log\Log-DB01 Database: C:\VOL1\Database\DB01\Jetstress001001.edb
Instance5980.2	Log path: C:\VOL1\Log\Log-DB02 Database: C:\VOL1\Database\DB02\Jetstress002001.edb
Instance5980.3	Log path: C:\VOL2\Log\Log-DB03 Database: C:\VOL2\Database\DB03\Jetstress003001.edb
Instance5980.4	Log path: C:\VOL2\Log\Log-DB04 Database: C:\VOL2\Database\DB04\Jetstress004001.edb
Instance5980.5	Log path: C:\VOL3\Log\Log-DB05 Database: C:\VOL3\Database\DB05\Jetstress005001.edb
Instance5980.6	Log path: C:\VOL3\Log\Log-DB06 Database: C:\VOL3\Database\DB06\Jetstress006001.edb
Instance5980.7	Log path: C:\VOL4\Log\Log-DB07 Database: C:\VOL4\Database\DB07\Jetstress007001.edb
Instance5980.8	Log path: C:\VOL4\Log\Log-DB08 Database: C:\VOL4\Database\DB08\Jetstress008001.edb
Instance5980.9	Log path: C:\VOL5\Log\Log-DB09 Database: C:\VOL5\Database\DB09\Jetstress009001.edb
Instance5980.10	D Log path: C:\VOL5\Log\Log-DB10 Database: C:\VOL5\Database\DB10\Jetstress010001.edb

Transactional I/O Performa	nce											
MSExchange Database ==> Instances	I/O Database Reads Average Latency (msec)	I/O Database Writes Average Latency (msec)	I/O Database Reads/sec	I/O Database Writes/sec	I/O Database Reads Average Bytes	I/O Database Writes Average Bytes	I/O Log Reads Average Latency (msec)	I/O Log Writes Average Latency (msec)	I/O Log Reads/sec	I/O Log Writes/sec	I/O Log Reads Average Bytes	I/O Log Writes Average Bytes
Instance5980.1	14.754	1.573	63.838	28.145	32917.691	34591.424	0.000	0.144	0.000	6.623	0.000	20357.095
Instance5980.2	15.776	1.575	63.870	28.224	32913.244	34561.311	0.000	0.143	0.000	6.591	0.000	20364.206
Instance5980.3	15.008	1.447	63.744	28.006	32924.803	34585.212	0.000	0.145	0.000	6.581	0.000	20509.876
Instance5980.4	15.697	1.460	63.797	28.040	32918.903	34562.390	0.000	0.141	0.000	6.552	0.000	20420.493
Instance5980.5	15.587	1.275	64.106	28.230	32922.477	34566.881	0.000	0.143	0.000	6.578	0.000	20158.938
Instance5980.6	14.921	1.269	63.636	27.836	32911.056	34599.528	0.000	0.145	0.000	6.523	0.000	20533.827
Instance5980.7	15.550	1.195	63.869	28.109	32912.044	34569.713	0.000	0.139	0.000	6.591	0.000	20369.586
Instance5980.8	14.955	1.199	63.930	28.186	32922.171	34574.719	0.000	0.138	0.000	6.590	0.000	20367.917
Instance5980.9	14.351	1.308	63.963	28.248	32913.903	34567.905	0.000	0.137	0.000	6.662	0.000	20274.624
Instance5980.10	14.909	1.314	63.626	27.907	32913.031	34576.736	0.000	0.138	0.000	6.593	0.000	20457.549

Background Database Maintenance I/O Performance

MSExchange Database ==> Instances	Database Maintenance IO Reads/sec	Database Maintenance IO Reads Average Bytes
Instance5980.1	8.837	261860.191
Instance5980.2	8.610	261946.816
Instance5980.3	8.836	261900.635
Instance5980.4	8.622	261899.414
Instance5980.5	8.625	261884.725
Instance5980.6	8.831	261884.822
Instance5980.7	8.629	261869.623
Instance5980.8	8.836	261879.542
Instance5980.9	8.858	261898.433
Instance5980.10	8.671	261905.845

Log Replication I/O Performance

MSExchange Database ==> Instances I/O Log Reads/sec I/O Log Reads Average Bytes Instance5980.1 1.150 214316.125 Instance5980.2 1.146 211849.482 1.150 Instance5980.3 213567.203 Instance5980.4 1.141 213269.962 Instance5980.5 1.132 211902.283 Instance5980.6 1.142 214443.282 Instance5980.7 1.145 212561.119 Instance5980.8 1.144 210906.843 Instance5980.9 1.151 212106.082 Instance5980.10 1.150 213030.774

MSExchange Database ==> Instances	I/O Database Reads Average Latency (msec)	I/O Database Writes Average Latency (msec)	I/O Database Reads/sec	I/O Database Writes/sec	I/O Database Reads Average Bytes	I/O Database Writes Average Bytes	I/O Log Reads Average Latency (msec)	I/O Log Writes Average Latency (msec)	I/O Log Reads/sec	I/O Log Writes/sec	I/O Log Reads Average Bytes	I/O Log Writes Average Bytes
Instance5980.1	14.754	1.573	72.675	28.145	60756.428	34591.424	1.757	0.144	1.150	6.623	214316.125	20357.095
Instance5980.2	15.776	1.575	72.480	28.224	60120.312	34561.311	1.654	0.143	1.146	6.591	211849.482	20364.206
Instance5980.3	15.008	1.447	72.580	28.006	60799.704	34585.212	1.763	0.145	1.150	6.581	213567.203	20509.876
Instance5980.4	15.697	1.460	72.419	28.040	60179.429	34562.390	1.743	0.141	1.141	6.552	213269.962	20420.493
Instance5980.5	15.587	1.275	72.731	28.230	60074.385	34566.881	1.856	0.143	1.132	6.578	211902.283	20158.938
Instance5980.6	14.921	1.269	72.466	27.836	60814.445	34599.528	1.744	0.145	1.142	6.523	214443.282	20533.827
Instance5980.7	15.550	1.195	72.498	28.109	60163.551	34569.713	1.447	0.139	1.145	6.591	212561.119	20369.586
Instance5980.8	14.955	1.199	72.765	28.186	60723.627	34574.719	1.536	0.138	1.144	6.590	210906.843	20367.917
Instance5980.9	14.351	1.308	72.821	28.248	60768.411	34567.905	0.964	0.137	1.151	6.662	212106.082	20274.624
Instance5980.10	14.909	1.314	72.297	27.907	60378.927	34576.736	1.119	0.138	1.150	6.593	213030.774	20457.549

Host System Performance

Counter	Average	Minimum	Maximum
% Processor Time	0.336	0.048	0.712
Available MBytes	184575.042	184556.000	184707.000
Free System Page Table Entries	16480202.700	16479843.000	16480475.000
Transition Pages RePurposed/se	c 0.000	0.000	0.000
Pool Nonpaged Bytes	137760626.611	137687040.000	138010624.000
Pool Paged Bytes	110741688.234	110690304.000	110837760.000
Database Page Fault Stalls/sec	0.000	0.000	0.000

 Test Log

 2/22/2015 2:57:57 PH -- Preparing for testing ...

 2/22/2015 2:58:08 PH -- Attaching databases ...

 2/22/2015 2:58:08 PH -- Attaching databases ...

 2/22/2015 2:58:08 PH -- Attaching databases ...

 2/22/2015 2:58:08 PH -- Database function for testing ...

 2/22/2015 2:58:08 PH -- Database cache settings; (minimum: 20.0 PB, maximum: 2.5 GB)

 2/22/2015 2:58:08 PH -- Database function thresholds; (start: 25.0 PB, top: 51.2 PB)

 2/22/2015 2:58:08 PH -- Database function thresholds; (start: 25.0 PB, top: 51.2 PB)

 2/22/2015 2:58:08 PH -- Database function thresholds; (start: 25.0 PB, top: 51.2 PB)

 2/22/2015 2:58:09 PH -- Database function thresholds; (start: 25.0 PB, top: 51.2 PB)

 2/22/2015 2:58:09 PH -- Database function thresholds; (start: 25.0 PB, top: 51.2 PB)

 2/22/2015 2:58:09 PH -- Database function thresholds; (start: 25.0 PB, top: 51.2 PB)

 2/22/2015 2:58:09 PH -- Database function thresholds; (start: 25.0 PB, top: 51.2 PB)

 2/22/2015 2:58:09 PH -- Database function thresholds; (start: 25.0 PB, top: 51.2 PB)

 2/22/2015 2:58:09 PH -- Database function thresholds; (start: 25.0 PB)

 2/22/2015 2:58:09 PH -- Database function thresholds; (start: 25.0 PB)

 2/22/2015 7:01:57 PH -- Performance loging has ended.

 2/22/2015 7:01:57 PH -- Performance loging has ended.

 2/22/2015 7:01:57 PH -- Distathing tratascions ends.

 2/22/2

2/23/2015 7:02:24 PM Instance5980.1 has 14.8 for I/O Database Reads Average Latency.
2/23/2015 7:02:24 PM Instance5980.1 has 0.1 for I/O Log Writes Average Latency.
2/23/2015 7:02:24 PM Instance5980.1 has 0.1 for I/O Log Reads Average Latency.
2/23/2015 7:02:24 PM Instance5980.2 has 15.8 for I/O Database Reads Average Latency.
2/23/2015 7:02:24 PM Instance5980.2 has 0.1 for I/O Log Writes Average Latency.
2/23/2015 7:02:24 PM Instance5980.2 has 0.1 for I/O Log Reads Average Latency.
2/23/2015 7:02:24 PM Instance5980.3 has 15.0 for I/O Database Reads Average Latency.
2/23/2015 7:02:24 PM Instance5980.3 has 0.1 for I/O Log Writes Average Latency.
2/23/2015 7:02:24 PM Instance5980.3 has 0.1 for I/O Log Reads Average Latency.
2/23/2015 7:02:24 PM Instance5980.4 has 15.7 for I/O Database Reads Average Latency.
2/23/2015 7:02:24 PM Instance5980.4 has 0.1 for I/O Log Writes Average Latency.
2/23/2015 7:02:24 PM Instance5980.4 has 0.1 for I/O Log Reads Average Latency.
2/23/2015 7:02:24 PM Instance5980.5 has 15.6 for I/O Database Reads Average Latency.
2/23/2015 7:02:24 PM Instance5980.5 has 0.1 for I/O Log Writes Average Latency.
2/23/2015 7:02:24 PM Instance5980.5 has 0.1 for I/O Log Reads Average Latency.
2/23/2015 7:02:24 PM Instance5980.6 has 14.9 for I/O Database Reads Average Latency.
2/23/2015 7:02:24 PM Instance5980.6 has 0.1 for I/O Log Writes Average Latency.
2/23/2015 7:02:24 PM Instance5980.6 has 0.1 for I/O Log Reads Average Latency.
2/23/2015 7:02:24 PM Instance5980.7 has 15.6 for I/O Database Reads Average Latency.
2/23/2015 7:02:24 PM Instance5980.7 has 0.1 for I/O Log Writes Average Latency.
2/23/2015 7:02:24 PM Instance5980.7 has 0.1 for I/O Log Reads Average Latency.
2/23/2015 7:02:24 PM Instance5980.8 has 15.0 for I/O Database Reads Average Latency.
2/23/2015 7:02:24 PM Instance5980.8 has 0.1 for I/O Log Writes Average Latency.
2/23/2015 7:02:24 PM Instance5980.8 has 0.1 for I/O Log Reads Average Latency.
2/23/2015 7:02:24 PM Instance5980.9 has 14.4 for I/O Database Reads Average Latency.
2/23/2015 7:02:24 PM Instance5980.9 has 0.1 for I/O Log Writes Average Latency.
2/23/2015 7:02:24 PM Instance5980.9 has 0.1 for I/O Log Reads Average Latency.
2/23/2015 7:02:24 PM Instance5980.10 has 14.9 for I/O Database Reads Average Latency.
2/23/2015 7:02:24 PM Instance5980.10 has 0.1 for I/O Log Writes Average Latency.
2/23/2015 7:02:24 PM Instance5980.10 has 0.1 for I/O Log Reads Average Latency.
2/23/2015 7:02:24 PM Test has 0 Maximum Database Page Fault Stalls/sec.
2/23/2015 7:02:24 PM The test has 0 Database Page Fault Stalls/sec samples higher than 0.
2/23/2015 7:02:25 PM C:\Ajith\ESRP Runs\EXCH2\21T-4hrs\Performance 2015 2 23 14 58 19.xml has 955 samples queried.

B Stress Test Result Report

B.1 Server 1

Microsoft Exchange Jetstress 2013

Stress Test Result Report

Test Summary	
Overall Test Result	Pass
Machine Name	EXCH1
Test Description	EXchange Mailbox Profile Test Host: EXCH1 12*6TB 7.2KRPM NL-SAS 5 RAID1 Volumes for Exchange 1 RAID1 Volume for OS 1 RAID0 Volume for RestoreLUN, 1 HotSpares5000 users, 150 messages a day and 3GB Mailbox Size
Test Start Time	2/24/2015 12:06:52 AM
Test End Time	2/25/2015 12:11:04 AM
Collection Start Time	2/24/2015 12:10:45 AM
Collection End Time	2/25/2015 12:10:44 AM
Jetstress Version	15.00.0775.000
ESE Version	15.00.0995.021
Operating System	Windows Server 2012 R2 Datacenter (6.2.9200.0)
Performance Log	C:\Ajith\ESRP Runs\EXCH1\Stress\Stress 2015 2 24 0 7 13.blg

Database Sizing and Throughput

 Achieved Transactional I/O per Second
 926.622

 Target Transactional I/O per Second
 605

 Initial Database Size (bytes)
 1622619959206

 Final Database Size (bytes)
 16248767250432

 Database Files (Count)
 10

Jetstress System Parameters

Thread Count	21
Minimum Database Cache	320.0 MB
Maximum Database Cache	2560.0 MB
Insert Operations	40%
Delete Operations	20%
Replace Operations	5%
Read Operations	35%
Lazy Commits	70%
Run Background Database Maintena	ance True
Number of Copies per Database	3

Database Configuration

Instance6764.1	Log path: C:\VOL1\Log\Log-DB01 Database: C:\VOL1\Database\DB01\Jetstress001001.edb
Instance6764.2	Log path: C:\VOL1\Log\Log-DB02 Database: C:\VOL1\Database\DB02\Jetstress002001.edb
Instance6764.3	Log path: C:\VOL2\Log\Log-DB03 Database: C:\VOL2\Database\DB03\Jetstress003001.edb
Instance6764.4	Log path: C:\VOL2\Log\Log-DB04 Database: C:\VOL2\Database\DB04\Jetstress004001.edb
Instance6764.5	Log path: C:\VOL3\Log\Log-DB05 Database: C:\VOL3\Database\DB05\Jetstress005001.edb
Instance6764.6	Log path: C:\VOL3\Log\Log-DB06 Database: C:\VOL3\Database\DB06\Jetstress006001.edb
Instance6764.7	Log path: C:\VOL4\Log\Log-DB07 Database: C:\VOL4\Database\DB07\Jetstress007001.edb
Instance6764.8	Log path: C:\VOL4\Log\Log-DB08 Database: C:\VOL4\Database\DB08\Jetstress008001.edb
Instance6764.9	Log path: C:\VOL5\Log\Log-DB09 Database: C:\VOL5\Database\DB09\Jetstress009001.edb

Instance6764.10 Log path: C:\VOL5\Log\Log-DB10 Database: C:\VOL5\Database\DB10\Jetstress010001.edb

MSExchange Database	I/O Database Reads	I/O Database Writes	I/O Database	I/O Database	I/O Database Reads	I/O Database Writes	I/O Log Reads	I/O Log Writes	I/O Log	I/O Log	I/O Log Reads	I/O Log Writes
==> Instances	Average Latency (msec)	Average Latency (msec)	Reads/sec	Writes/sec	Average Bytes	Average Bytes	Average Latency (msec)	Average Latency (msec)	Reads/sec	Writes/sec	Average Bytes	Average Bytes
Instance6764.1	14.908	2.039	64.191	28.353	32915.574	34218.415	0.000	0.107	0.000	6.548	0.000	20399.734
Instance6764.2	15.389	2.049	64.308	28.449	32912.165	34213.102	0.000	0.103	0.000	6.547	0.000	20322.094
Instance6764.3	15.012	1.810	64.233	28.429	32910.645	34216.618	0.000	0.104	0.000	6.561	0.000	20379.707
Instance6764.4	15.284	1.814	64.238	28.415	32912.690	34215.669	0.000	0.105	0.000	6.555	0.000	20342.324
Instance6764.5	15.425	1.472	64.292	28.473	32910.625	34211.970	0.000	0.105	0.000	6.555	0.000	20326.504
Instance6764.6	15.148	1.478	64.277	28.367	32915.244	34213.547	0.000	0.106	0.000	6.532	0.000	20333.817
Instance6764.7	15.234	1.135	64.229	28.420	32916.535	34215.516	0.000	0.106	0.000	6.563	0.000	20356.063
Instance6764.8	15.534	1.139	64.226	28.422	32912.453	34218.738	0.000	0.105	0.000	6.561	0.000	20388.484
Instance6764.9	13.903	0.886	64.228	28.440	32917.145	34223.815	0.000	0.100	0.000	6.577	0.000	20387.904
Instance6764.10	14.181	0.889	64.238	28.395	32917.568	34214.517	0.000	0.101	0.000	6.543	0.000	20384.457

Background Database Maintenance I/O Performance

MSExchange Database ==> Instances	Database Maintenance IO Reads/sec	Database Maintenance IO Reads Average Bytes
Instance6764.1	8.814	261873.187
Instance6764.2	8.783	261852.144
Instance6764.3	8.802	261877.799
Instance6764.4	8.792	261861.831
Instance6764.5	8.783	261851.876
Instance6764.6	8.797	261850.979
Instance6764.7	8.793	261858.178
Instance6764.8	8.781	261850.681
Instance6764.9	8.845	261827.022
Instance6764.10	8.831	261856.840

Log Replication I/O Performance

MSExchange Database ==> Instances I/O Log Reads/sec I/O Log Reads Average Bytes

Instance6764.1 1.139 210499.695 Instance6764.2 1.134 212679.536 Instance6764.3 1.139 212039.051 Instance6764.4 1.137 210051.260 Instance6764.5 1.136 21302.283 Instance6764.6 1.132 210669.001 Instance6764.7 1.139 21553.143 Instance6764.8 1.141 21249.493 Instance6764.9 1.143 21878.984 Instance6764.10 1.137 212894.991	······································	-,,,,	-,
Instance6764.3 1.139 212039.051 Instance6764.4 1.137 210051.260 Instance6764.5 1.136 211302.283 Instance6764.6 1.132 210669.001 Instance6764.7 1.139 211553.143 Instance6764.8 1.141 212449.493 Instance6764.9 1.143 211878.984	Instance6764.1	1.139	210499.695
Instance6764.4 1.137 210051.260 Instance6764.5 1.136 211302.283 Instance6764.6 1.132 210669.001 Instance6764.7 1.139 211553.143 Instance6764.8 1.141 212449.493 Instance6764.9 1.143 211878.984	Instance6764.2	1.134	212679.536
Instance6764.5 1.136 211302.283 Instance6764.6 1.132 210669.001 Instance6764.7 1.139 211553.143 Instance6764.8 1.141 212449.493 Instance6764.9 1.143 211878.984	Instance6764.3	1.139	212039.051
Instance6764.6 1.132 210669.001 Instance6764.7 1.139 211553.143 Instance6764.8 1.141 212449.493 Instance6764.9 1.143 211878.984	Instance6764.4	1.137	210051.260
Instance6764.7 1.139 211553.143 Instance6764.8 1.141 212449.493 Instance6764.9 1.143 211878.984	Instance6764.5	1.136	211302.283
Instance6764.8 1.141 212449.493 Instance6764.9 1.143 211878.984	Instance6764.6	1.132	210669.001
Instance6764.9 1.143 211878.984	Instance6764.7	1.139	211553.143
	Instance6764.8	1.141	212449.493
Instance6764.10 1.137 212894.991	Instance6764.9	1.143	211878.984
	Instance6764.10	1.137	212894.991

Total I/O Performance MSExchange Database ==> Instances
 I/O Database

 Writes Average

 Bytes

 34218.415

 34213.102

 34215.669

 34215.669

 34213.970

 34213.516
 I/O Database Reads Average Latency (msec) 14.908 15.389 15.012 15.284 15.425 I/O Database Writes Average Latency (msec) 2.039 2.049 1.810 1.814 1.472 I/O Log Reads Average Latency (msec) 0.577 0.593 0.595 0.597 0.597 0.526 I/O Log Writes Average Latency (msec) 0.107 0.103 0.104 0.105 0.105 I/O Database Writes/sec I/O Database Rea Average Bytes I/O Log Reads Average Bytes I/O Log Writes Average Bytes I/O Database Reads/sec I/O Log Reads/sec I/O Log Writes/sec 73.004 73.091 73.035 73.029 73.075 73.074 28.353 28.449 28.429 28.415 28.473 28.367 Instance6764.1 Instance6764.2 Instance6764.3 Instance6764.4 60556.873 60423.878 60504.997 60474.640 1.139 1.134 1.139 1.137 6.548 6.547 6.561 6.555 210499.695 212679.536 212039.051 210051.260 20399.734 20322.094 20379.707 20342.324 211302.283 Instance6764.5 Instance6764.6 15.425 15.148 1.472 1.478 60428.854 60475.221 0.576 0.105 1.136 1.132 6.555 6.532 20326.504 20333.817 210669.001 Instance6764.7 Instance6764.8 Instance6764.9 Instance6764.10 15.234 15.534 13.903 14.181 73.022 73.007 73.073 73.069 1.139 1.141 1.143 1.137 6.563 6.561 6.577 6.543 1.135 1.139 28.420 28.422 60483.647 60447.800 34215.516 34218.738 0.532 0.106 0.105 211553.143 212449.493 20356.063 20388.484 0.886 28.440 28.395 60625.196 60586.022 34223.815 34214.517 0.177 0.100 211878.984 212894.991 20387.904 20384.457

Host System Performance			
Counter	Average	Minimum	Maximum
% Processor Time	0.125	0.052	0.410
Available MBytes	184548.578	184507.000	184672.000
Free System Page Table Entries	16477090.875	16475837.000	16477542.000
Transition Pages RePurposed/sec	0.000	0.000	0.000
Pool Nonpaged Bytes	150009423.454	149766144.000	150327296.000
Pool Paged Bytes	143914448.612	143081472.000	144416768.000
Database Page Fault Stalls/sec	0.000	0.000	0.000

Preparing for testing
Attaching databases
Preparations for testing are complete.
Starting transaction dispatch
Database cache settings: (minimum: 320.0 MB, maximum: 2.5 GB)
Database flush thresholds: (start: 25.6 MB, stop: 51.2 MB)
Database read latency thresholds: (average: 20 msec/read, maximum: 200 msec/read).
Log write latency thresholds: (average: 10 msec/write, maximum: 200 msec/write).
Operation mix: Sessions 21, Inserts 40%, Deletes 20%, Replaces 5%, Reads 35%, Lazy Commits 70%.
Performance logging started (interval: 15000 ms).
Attaining prerequisites:
\MSExchange Database(JetstressWin)\Database Cache Size, Last: 2434777000.0 (lower bound: 2415919000.0, upper bound: none)
Performance logging has ended.
JetInterop batch transaction stats: 185195, 185105, 185005, 185105,
Dispatching transactions ends.
Shutting down databases
- Instance6764.1 (complete), Instance6764.2 (complete), Instance6764.3 (complete), Instance6764.4 (complete), Instance6764.5 (complete), Instance6764.6 (complete), Instance6764.7 (complete), Instance6764.8 (complete), Instance6764.9 (com
ete)
C:\Alith\ESRP Runs\EXCH1\Stress\Stress 2015 2 24 0 7 13.blg has 5762 samples.
Creating test report
Instance6764.1 has 14.9 for I/O Database Reads Average Latency.
Instance6764.1 has 0.1 for I/O Log Writes Average Latency.
Instance6764.1 has 0.1 for I/O Log Reads Average Latency.
- Instance6764.2 has 15.4 for I/O Database Reads Average Latency.
Instance6764.2 has 0.1 for 1/O Log Writes Average Latency.
Instance6764,2 has 0.1 for 1/0 LogReads Average Latency. Instance6764,3 has 15.0 for 1/0 Database Reads Average Latency.
Instance/94/3 has 0.1 for I/O Log with a Verage Latency.
Instance/or-s Table V. Tor //O LOD writes Average Latency.
- Instance/6/64 A as 15.3 for I/O Database Reads Average Latency I/O Database Reads Average Reads Average Reads Average Readse
- Instance/ort-r has LDJ or I/O balavise reads Average Latency.
- Instance/764.4 has 0.1 for 1/O Log Reads Average Latency.
Instance6764.5 has 15.4 for I/O Database Reads Average Latency.
- Instance6764.5 has 0.1 for I/O Log Writes Average Latency.
Instance6764.5 has 0.1 for I/O Log Reads Average Latency.
Instance6764.6 has 15.1 for I/O Database Reads Average Latency.
Instance6764.6 has 0.1 for I/O Log Writes Average Latency.
Instance6764.6 has 0.1 for I/O Log Reads Average Latency.
Instance6764.7 has 15.2 for I/O Database Reads Average Latency.
Instance6764.7 has 0.1 for I/O Log Writes Average Latency.
Instance6764.7 has 0.1 for I/O Log Reads Average Latency.
Instance6764.8 has 15.5 for I/O Database Reads Average Latency.
Instance6764.8 has 0.1 for I/O Log Writes Average Latency.
Instance6764.8 has 0.1 for I/O Log Reads Average Latency.
Instance6764.9 has 13.9 for I/O Database Reads Average Latency.
Instance6764.9 has 0.1 for I/O Log Writes Average Latency.
Instance6764.9 has 0.1 for I/O Log Reads Average Latency.
Instance6764.10 has 14.2 for I/O Database Reads Average Latency.

2/25/2015 12:11:53 AM -- Instance6764.10 has 0.1 for I/O Log Writes Average Latency. 2/25/2015 12:11:53 AM -- Instance6764.10 has 0.1 for I/O Log Reads Average Latency. 2/25/2015 12:11:53 AM -- Test has 0 Maximum Database Page Fault Stalls/sec. 2/25/2015 12:11:53 AM -- The test has 0 Database Page Fault Stalls/sec samples higher than 0. 2/25/2015 12:11:53 AM -- C:\Ajith\ESRP Runs\EXCH1\Stress\Stress 2015 2 24 0 7 13.xml has 5747 samples queried.

B.2 Server 2

Microsoft Exchange Jetstress 2013

Stress Test Result Report

Test Summary	
Overall Test Result	Pass
Machine Name	EXCH2
Test Description	Exchange Mailbox Profile Test Host: EXCH2 12*GTB 7.2KRPM NL-SAS 5 RAID1 Volumes for Exchange 1 RAID1 Volume for OS 1 RAID0 Volume for RestoreLUN, 1 HotSpares5000 users, 150 messages a day and 3GB Mailbox Size
Test Start Time	2/24/2015 12:10:17 AM
Test End Time	2/25/2015 12:14:34 AM
Collection Start Time	e 2/24/2015 12:14:15 AM
Collection End Time	2/25/2015 12:14:11 AM
Jetstress Version	15.00.0775.000
ESE Version	15.00.0995.021
Operating System	Windows Server 2012 R2 Datacenter (6.2.9200.0)
Performance Log	C:\Ajith\ESRP Runs\EXCH2\Stress\Stress 2015 2 24 0 10 38.blg

Database Sizing and Throughput

Achieved Transactional I/O per Secon	d 917.407
Target Transactional I/O per Second	605
Initial Database Size (bytes)	16157901848576
Final Database Size (bytes)	16183763927040
Database Files (Count)	10

Jetstress System Parameters

Thread Count	21
Minimum Database Cache	320.0 MB
Maximum Database Cache	2560.0 MB
Insert Operations	40%
Delete Operations	20%
Replace Operations	5%
Read Operations	35%
Lazy Commits	70%
Run Background Database Maintena	nce True
Number of Copies per Database	3

Database Configuration

Instance3296.1	Log path: C:\VOL1\Log\Log-DB01 Database: C:\VOL1\Database\DB01\Jetstress001001.edb
Instance3296.2	Log path: C:\VOL1\Log\Log-DB02 Database: C:\VOL1\Database\DB02\Jetstress002001.edb
Instance3296.3	Log path: C:\VOL2\Log\Log-DB03 Database: C:\VOL2\Database\DB03\Jetstress003001.edb
Instance3296.4	Log path: C:\VOL2\Log\Log-DB04 Database: C:\VOL2\Database\DB04\Jetstress004001.edb
Instance3296.5	Log path: C:\VOL3\Log\Log-DB05 Database: C:\VOL3\Database\DB05\Jetstress005001.edb
Instance3296.6	Log path: C:\VOL3\Log\Log-DB06 Database: C:\VOL3\Database\DB06\Jetstress006001.edb
Instance3296.7	Log path: C:\VOL4\Log\Log-DB07 Database: C:\VOL4\Database\DB07\Jetstress007001.edb
Instance3296.8	Log path: C:\VOL4\Log\Log-DB08 Database: C:\VOL4\Database\DB08\Jetstress008001.edb
Instance3296.9	Log path: C:\VOL5\Log\Log-DB09 Database: C:\VOL5\Database\DB09\Jetstress009001.edb
Instance3296.10) Log path: C:\VOL5\Log\Log-DB10 Database: C:\VOL5\Database\DB10\Jetstress010001.edb

Transactional I/O Performa	nce											
MSExchange Database ==> Instances	I/O Database Reads Average Latency (msec)	I/O Database Writes Average Latency (msec)	I/O Database Reads/sec	I/O Database Writes/sec	I/O Database Reads Average Bytes	I/O Database Writes Average Bytes	I/O Log Reads Average Latency (msec)	I/O Log Writes Average Latency (msec)	I/O Log Reads/sec	I/O Log Writes/sec	I/O Log Reads Average Bytes	I/O Log Writes Average Bytes
Instance3296.1	14.854	1.465	63.573	28.007	32918.281	34450.805	0.000	0.147	0.000	6.510	0.000	20436.025
Instance3296.2	15.834	1.475	63.687	28.182	32910.398	34434.557	0.000	0.148	0.000	6.536	0.000	20352.013
Instance3296.3	14.863	1.369	63.665	28.144	32917.850	34452.425	0.000	0.147	0.000	6.538	0.000	20385.793
Instance3296.4	15.531	1.375	63.687	28.148	32914.487	34445.358	0.000	0.145	0.000	6.532	0.000	20390.051
Instance3296.5	15.445	1.230	63.666	28.117	32914.596	34457.211	0.000	0.146	0.000	6.542	0.000	20401.543
Instance3296.6	14.794	1.239	63.605	28.049	32918.794	34448.419	0.000	0.149	0.000	6.536	0.000	20351.040
Instance3296.7	15.647	1.251	63.590	28.036	32913.634	34450.076	0.000	0.145	0.000	6.525	0.000	20399.564
Instance3296.8	14.944	1.252	63.701	28.173	32917.167	34445.799	0.000	0.147	0.000	6.542	0.000	20355.845
Instance3296.9	14.486	1.449	63.643	28.123	32919.786	34454.166	0.000	0.144	0.000	6.545	0.000	20394.655
Instance3296.10	15.103	1.451	63.570	28.041	32916.996	34452.381	0.000	0.142	0.000	6.542	0.000	20402.593

Background Database Maintenance I/O Performance

MSExchange Database ==> Instances	Database Maintenance IO Reads/sec	Database Maintenance IO Reads Average Bytes
Instance3296.1	8.835	261884.154
Instance3296.2	8.635	261877.811
Instance3296.3	8.843	261866.755
Instance3296.4	8.659	261884.880
Instance3296.5	8.662	261874.954
Instance3296.6	8.844	261879.305
Instance3296.7	8.650	261882.674
Instance3296.8	8.840	261853.131
Instance3296.9	8.856	261867.412
Instance3296.10	8.683	261873.632

Log Replication I/O Performance

MSExchange Database ==> Instances	I/O Log Reads/sec	I/O Log Reads Average Bytes
Instance3296.1	1.134	211259.611
Instance3296.2	1.134	210858.090
Instance3296.3	1.137	212166.131
Instance3296.4	1.136	211784.587
Instance3296.5	1.138	211843.494
Instance3296.6	1.134	211966.695
Instance3296.7	1.134	211385.897
Instance3296.8	1.136	212559.438
Instance3296.9	1.138	210569.569
Instance3296.10	1.138	212114.622

Total I/O Performance												
MSExchange Database ==> Instances	I/O Database Reads Average Latency (msec)	I/O Database Writes Average Latency (msec)	I/O Database Reads/sec	I/O Database Writes/sec	I/O Database Reads Average Bytes	I/O Database Writes Average Bytes	I/O Log Reads Average Latency (msec)	I/O Log Writes Average Latency (msec)	I/O Log Reads/sec	I/O Log Writes/sec	I/O Log Reads Average Bytes	I/O Log Writes Average Bytes
Instance3296.1	14.854	1.465	72.408	28.007	60855.943	34450.805	1.753	0.147	1.134	6.510	211259.611	20436.025
Instance3296.2	15.834	1.475	72.323	28.182	60249.455	34434.557	1.808	0.148	1.134	6.536	210858.090	20352.013
Instance3296.3	14.863	1.369	72.508	28.144	60838.942	34452.425	1.128	0.147	1.137	6.538	212166.131	20385.793
Instance3296.4	15.531	1.375	72.346	28.148	60318.536	34445.358	1.206	0.145	1.136	6.532	211784.587	20390.051
Instance3296.5	15.445	1.230	72.328	28.117	60335.659	34457.211	1.198	0.146	1.138	6.542	211843.494	20401.543
Instance3296.6	14.794	1.239	72.449	28.049	60868.345	34448.419	1.214	0.149	1.134	6.536	211966.695	20351.040
Instance3296.7	15.647	1.251	72.241	28.036	60330.846	34450.076	1.201	0.145	1.134	6.525	211385.897	20399.564
Instance3296.8	14.944	1.252	72.541	28.173	60816.047	34445.799	1.200	0.147	1.136	6.542	212559.438	20355.845
Instance3296.9	14.486	1.449	72.499	28.123	60886.297	34454.166	1.105	0.144	1.138	6.545	210569.569	20394.655
Instance3296.10	15.103	1.451	72.253	28.041	60430.494	34452.381	1.068	0.142	1.138	6.542	212114.622	20402.593

Host System Performance			
Counter	Average	Minimum	Maximum
% Processor Time	0.345	0.000	0.896
Available MBytes	184553.564	184524.000	184722.000
Free System Page Table Entries	16480172.714	16479743.000	16480566.000
Transition Pages RePurposed/sec	0.000	0.000	0.000
Pool Nonpaged Bytes	138294207.732	138010624.000	138551296.000
Pool Paged Bytes	112236592.558	112062464.000	112345088.000
Database Page Fault Stalls/sec	0.000	0.000	0.000

2/2/2015 12:10:17 AM - Preparing for testing 2/2/2015 12:10:28 AM - Artholing databases 2/2/2015 12:10:28 AM - Artholing resting accomplete. 2/2/2015 12:10:28 AM - Artholing resting accomplete. 2/2/2015 12:10:28 AM - Artholing resting accomplete. 2/2/2015 12:10:28 AM - Database relat lenst ythresholds: (dart: 25.6 MB, stor): 51.2 MB, 2/2/2015 12:10:28 AM - Database relat lenst ythresholds: (dart: 25.6 MB, stor): 51.2 MB, 2/2/2015 12:10:28 AM - Database relat lenst ythresholds: (dart: 25.6 MB, stor): 51.2 MB, 2/2/2015 12:10:28 AM - Database relat lenst ythresholds: (dart: 25.6 MB, stor): 51.2 MB, 2/2/2015 12:10:28 AM - Database relat lenst ythresholds: (dart: 25.6 MB, stor): 51.2 MB, 2/2/2015 12:10:28 AM - Database relat lenst ythresholds: (dart: 25.6 MB, stor): 51.2 MB, 2/2/2015 12:10:28 AM - Database relat lenst ythresholds: (dart: 25.6 MB, stor): 51.2 MB, 2/2/2015 12:10:28 AM - Database relat lenst ythresholds: (dart: 25.6 MB, stor): 51.2 MB, 2/2/2015 12:10:28 AM - Database relat lenst ythresholds: (dart: 25.6 MB, stor): 51.2 MB, 2/2/2015 12:10:40 AM - Performance logging task det lines/wite, maximum: 200 msec/retal. 2/2/2015 12:10:40 AM - Attaining pretengieles: 2/2/2015 12:10:40 AM - Attaining pretengieles: 2/2/2015 12:10:40 AM - Attaining pretengieles: 2/2/2015 12:10:41 SAM - Mathing pretengieles: 2/2/2015 12:10:41 SAM - Mathing pretengieles: 2/2/2015 12:11:41 SAM - Performance logging task ended. 2/2/2015 12:11:41 SAM - Performance logging task ended. 2/2/2015 12:11:41 SAM - Sutting down databases 2/2/2015 12:11:41 SAM - Sutting down databases	Test Log
2/2/2015 12:10:28 AM - National Section of testing are complete. 2/2/2015 12:10:28 AM - Preparations for testing are complete. 2/2/2015 12:10:28 AM - Preparations for testing are complete. 2/2/2015 12:10:28 AM - Database Hinch thesholds: (scarege: 10 msc/reta, maximum: 2.5 GB) 2/2/2015 12:10:28 AM - Database Hinch thesholds: (scarege: 10 msc/reta, Maximum: 20 msc/reta). 2/2/2015 12:10:38 AM - Database relations for testing maximum: 20 msc/reta). 2/2/2015 12:10:38 AM - Database relations for testing maximum: 20 msc/reta). 2/2/2015 12:10:38 AM - Database relations for testing maximum: 20 msc/reta). 2/2/2015 12:10:38 AM - Database relations for testing maximum: 20 msc/reta). 2/2/2015 12:10:38 AM - Database relations for testing maximum: 20 msc/reta). 2/2/2015 12:10:40 AM - Matiming Interventions (scarege: 10 msc/reta). 2/2/2015 12:10:40 AM - Matiming precessions: 2/2/2015 12:10:41 AM - Michael Database(AttressMin)(Database Cache Size, Last: 2418938000.0 (lower bound: 2415919000.0, upper bound: none) 2/2/2015 12:10:41 AM - Michael Database(AttressMin)(Database Cache Size, Last: 2418938000.0 (lower bound: 2415919000.0, upper bound: none) 2/2/2015 12:11:15 AM - Michael Database(Database(Database(Database(Database), Hatance3296.1 (scamplete), Instance3296.3 (complete), Instance3296.9 (complete)	2/24/2015 12:10:17 AM Prenaring for testing
2/24/2015 12:10:28 A/ - Preparations for testing are complete. 2/24/2015 12:10:28 A/ - Preparations for testing are complete. 2/24/2015 12:10:28 A/ - Areting transaction dispatch 2/24/2015 12:10:28 A/ - Database cache settings; (minimum: 20.0 MB, naximum: 2.0 GB, 2/24/2015 12:10:28 A/ - Database cache settings; (minimum: 20.0 MB, naximum: 2.0 GB, 2/24/2015 12:10:28 A/ - Database cache settings; finant-database cache settings; (minimum: 20.0 MB, naximum: 2.0 GB, 2/24/2015 12:10:28 A/ - Database cache settings; finant-database cache s	
2/27/2015 12:10:28 AM - Stating transaction dispatch 2/27/2015 12:10:28 AM - Database cache settings: (ininium: 20.0 MB, maximum: 25.6 B) 2/27/2015 12:10:28 AM - Database real latercy thresholds: (start: 25.6 MB, stop: 51.2 MB) 2/27/2015 12:10:28 AM - Database real latercy thresholds: (start: 25.6 MB, stop: 51.2 MB) 2/27/2015 12:10:28 AM - Database real latercy thresholds: (start: 25.6 MB, stop: 51.2 MB) 2/27/2015 12:10:28 AM - Database real latercy thresholds: (start: 25.6 MB, stop: 51.2 MB) 2/27/2015 12:10:28 AM - Database real latercy thresholds: (start: 25.6 MB, stop: 51.2 MB) 2/27/2015 12:10:28 AM - Database real latercy thresholds: (start: 25.6 MB, stop: 51.2 MB) 2/27/2015 12:10:28 AM - Database real latercy thresholds: (start: 25.6 MB, stop: 51.2 MB) 2/27/2015 12:10:28 AM - Database real latercy thresholds: (start: 25.6 MB, stop: 51.2 MB) 2/27/2015 12:10:26 AM - Performace loging that difference 5%, Read 325MB, start 250MB, stop: 50.2 MB 2/27/2015 12:10:40 AM - Attaining prerequisites: 2/27/2015 12:10:40 AM - Attaining prerequisites: 2/27/2015 12:10:40 AM - Performance loging that set (later: 41.4 MP) (start: 41.4 MP	
2/24/2015 12:10:28 AM - Database scahe settings: (minimum: 22.0 48, maximum: 23.0 48, maximum: 23.0 48, maximum: 23.0 48, maximum: 23.0	
2/24/2015 12:10:38 AM — Database read latency thresholds: (average: 20 msc/read, maximum: 200 msc/read). 2/24/2015 12:10:38 AM — Database read latency thresholds: (average: 10 msc/read, maximum: 200 msc/read). 2/24/2015 12:10:40 AM — Performance loging starting control (https://starting.com/read). 2/24/2015 12:10:40 AM — Performance loging starting (https://starting.com/read). 2/24/2015 12:10:40 AM — Performance loging starting (https://starting.com/read). 2/24/2015 12:10:40 AM — Performance loging starting (https://starting.com/read). 2/24/2015 12:10:40 AM — Performance loging starting.com/read (https://starting.com/read). 2/24/2015 12:10:40 AM — Performance loging starting.com/read (https://starting.com/read). 2/24/2015 12:10:41 Start — VIS-com/read (https://starting.com/read). 2/25/2015 12:11:41 Start — VIS-com/read (https://starting.com/read). 2/25/2015 12:11:41 Start — VIS-com/read (https://starting.com/read). 2/25/2015 12:11:41 Start — Starting down databases 2/25/2015 12:11:41 Start — Starting down databases 2/25/2015 12:11:41 Start = VIS-com/read (https://starting.com/read). 1/25/2015 12:11:41 Start = Starting down databases 2/25/2015 12:11:41 Start = Starting down d	
2/24/2015 12:10:38 AM - Log write latency thresholds: (average: 10 msec/write, maximum: 200 msec/write). 2/24/2015 12:10:40 AM - Operation mic: Sessions 21, Insets 49%, Deletes 20%, Replace 33%, Replace 33%, Lagr Commits 79%. 2/24/2015 12:10:40 AM - Performance logging started (Interval: 1500 ms). 2/24/2015 12:10:40 AM - Performance logging started (Interval: 1500 ms). 2/25/2015 12:14:15 AM - Miching branascions and ed. 2/25/2015 12:14:15 AM - Miching branascions and ed. 2/25/2015 12:14:15 AM - Dispatching transactions ends. 2/25/2015 12:14:15 AM - Dispatching transactions end	2/24/2015 12:10:28 AM Database flush thresholds: (start: 25.6 MB, stop: 51.2 MB)
2/24/2015 12:10:40 AM - Operation mic: Sessions 21, Inserts 14%, Deletes 20%, Replaces 3%, Reads 35%, Lazy Commits 70%. 2/24/2015 12:10:40 AM - Attaining prerequisites: 2/24/2015 12:10:40 AM - Attaining prerequisites: 2/24/2015 12:14:15 AM - VEtermone back transactions table: 184706, 184706, 184706, 184706 and 184706. 2/22/2015 12:14:15 AM - Vetermo back transactions table: 184707, 184707, 184707, 184707, 184706, 184706 and 184706. 2/22/2015 12:14:15 AM - Vetermo back transactions table: 184706, 184706, 184706, 184706 and 184706. 2/22/2015 12:14:15 AM - Vetermo back transactions table: 184707, 184707, 184707, 184707, 184706, 184706 and 184706. 2/22/2015 12:14:15 AM - Vetermo back transactions table: 184706, 184706, 184706 and 184706. 2/22/2015 12:14:15 AM - Vetermo back transactions table: 184706, 184706, 184706 and 184706. 2/22/2015 12:14:15 AM - Vetermo back transactions table: 184706, 184706, 184706 and 184706. 2/22/2015 12:14:16 AM - Vetermo back transactions table: 184706, 184706, 184706, 184706 and 184706. 2/22/2015 12:14:16 AM - Vetermo back transactions table: 184706, 184706, 184706, 184706 and 184706. 2/22/2015 12:14:16 AM - Vetermo back transactions table: 184706, 184706, 184706, 184706 and 184706. 2/22/2015 12:14:16 AM - Vetermo back transactions table: 184706, 184706, 184706, 184706 and 184706. 2/22/2015 12:14:16 AM - Vetermo back transactions table: 184706, 184706, 184706, 184706 and 184706. 2/22/2015 12:14:16 AM - Vetermo back transactions table: 184706, 184706, 184706, 184706 and 184706. 2/22/2015 12:14:16 AM - Vetermo back transactions table: 184706, 184706, 184706, 184706 and 184706. 2/22/2015 12:14:16 AM - Vetermo back transactions table: 184706, 184706, 184706 and 184706. 2/22/2015 12:14:16 AM - Vetermo back transactions and transactions table: 184706, 184706, 184706 and 184706. 2/22/2015 12:14:15 AM - Vetermo 2956, 1 (complete), Instance3296.4 (complete), Instance3296.6 (complete), Instance3296.7 (complete), Instance3296.8 (complete), Instance3296.9 (complete), Instance3296.9 (complete), Ins	2/24/2015 12:10:38 AM Database read latency thresholds: (average: 20 msec/read, maximum: 200 msec/read).
2/24/2015 12:10:40 AM - Netromance logging started (Interval: 15000 ms). 2/24/2015 12:10:40 AM - Attining prerequises: 2/24/2015 12:10:40 AM - Miching prerequises: 2/24/2015 12:10:40 AM - Miching prerequises: 2/25/2015 12:14:15 AM - Miching transactions ratus: 184707, 184707, 184707, 184706, 184706, 184706 and 184706. 2/25/2015 12:14:15 AM - Dispatching transactions ends. 2/25/2015 12:14:15 AM - Miching transactions ends.	2/24/2015 12:10:38 AM Log write latency thresholds: (average: 10 msec/write, maximum: 200 msec/write).
2/24/2015 12:10:40 AM - Attaining prerequisites: 2/24/2015 12:10:40 AM - Attaining prerequisites: 2/24/2015 12:10:415 AM - Veftranape Database(StarssMin)(Database Cache Size, Last: 2418938000.0 (lower bound: 2415919000.0, upper bound: none) 2/25/2015 12:10:10 AM - Veftranae Database(StarssMin)(Database Cache Size, Last: 2418938000.0 (lower bound: 2415919000.0, upper bound: none) 2/25/2015 12:10:10 AM - Veftranae Database(StarssMin)(Database Cache Size, Last: 2418938000.0 (lower bound: 241591900.0, upper bound: none) 2/25/2015 12:10:10 AM - Veftranae Database(StarssMin)(Database Cache Size, Last: 2418938000.0 (lower bound: 241591900.0, upper bound: none) 2/25/2015 12:10:10 AM - VeftranaeObest (complete), Instance3296.2 (complete), Instance3296.4 (complete), Instance3296.5 (complete), Instance3296.6 (complete), Instance3296.8 (complete), Instance3296.8 (complete), Instance3296.9 (complete), Inst	2/24/2015 12:10:40 AM Operation mix: Sessions 21, Inserts 40%, Deletes 20%, Replaces 5%, Reads 35%, Lazy Commits 70%.
2/2/2/031 51:21:41:54 // ·/ MSExchange Database/LettressWin/Database Cache Size, Last: 2418938000.0 (lower bound: 2415919000.0, upper bound: none) 2/25/2015 12:14:15 AM - Performance loging has ended. 2/25/2015 12:14:15 AM - NetInterop batch transaction stats: 194707, 194707, 194707, 194707, 194706, 184706, 184706, 194706 and 194706. 2/25/2015 12:14:15 AM - Shutting down databases 2/25/2015 12:14:15 AM - Shutting down databases 2/25/2015 12:14:16 AM - Shutting down databases Instance3296.10 (complete), Instance3296.2 (complete), Instance3296.3 (complete), Instance3296.4 (complete), Instance3296.5 (complete), Instance3296.6 (complete), Instance3296.8 (complete), Instance3296.9 (complete) and Instance3296.10 (complete)	2/24/2015 12:10:40 AM Performance logging started (interval: 15000 ms).
2/25/2015 12:14:15 AM - Performance togging has ended. 2/25/2015 12:14:15 AM - Departicipo tarts: 184707, 184707, 184707, 184707, 184706, 1847	2/24/2015 12:10:40 AM Attaining prerequisites:
2/25/2015 12:14:15 AM - Nethretorp batch transaction stats: 134707, 184707, 184707, 184707, 184706, 184706, 184706, 184706, 184706 and 184706. 2/25/2015 12:14:15 AM - Shutting down databases 2/25/2015 12:14:16 AM - Shutting down databases	2/24/2015 12:14:15 AM \MSExchange Database(JetstressWin)\Database Cache Size, Last: 2418938000.0 (lower bound: 2415919000.0, upper bound: none)
2/25/2015 12:14:15 AM — Dispatching transactions ends. 2/27/2015 12:14:15 AM = Million down database. 2/27/2015 12:14:15 AM = Million down database. 2/27/2015 12:14:15 AM = Control (complete), Instance3296.3 (complete), Instance3296.4 (complete), Instance3296.5 (complete), Instance3296.6 (complete), Instance3296.7 (complete), Instance3296.8 (complete), Instance3296.9 (c	2/25/2015 12:14:15 AM Performance logging has ended.
2/23/2015 12:14:16 AM - Shutting down databases 2/23/2015 12:14:16 AM - Shutting down databases 2/23/2015 12:14:34 AM - Instance3296.1 (complete), Instance3296.3 (complete), Instance3296.4 (complete), Instance3296.5 (complete), Instance3296.6 (complete), Instance3296.7 (complete), Instance3296.8 (complete), Instance3296.9 (complete), I	2/25/2015 12:14:15 AM JetInterop batch transaction stats: 184707, 184707, 184707, 184706,
2/25/2015 12:14:24 AM - instance3296.1 (complete), Instance3296.2 (complete), Instance3296.3 (complete), Instance3296.4 (complete), Instance3296.5 (complete), Instance3296.6 (complete), Instance3296.7 (complete), Instance3296.8 (complete), Instance3296.9 (complete) and Instance3296.1 (complete) and Instance3296.1 (complete), Instance3296.5 (complete), Instance3296.5 (complete), Instance3296.7 (complete), Instance3296.8 (complete), Instance3296.9 (complete), Instance3296.9 (complete), Instance3296.7 (complete), Instance3296.7 (complete), Instance3296.9 (complete), Instance3296.9 (complete), Instance3296.7 (complete), Instance3296.8 (complete), Instance3296.9 (complete), Instance3296.7 (complete), Instance3296.9 (co	
Instance3296.10 (complete) 2/25/2015 12:14:34 AM — (<u></u>	
2/25/2015 12:14:34 AM C:\Alith\ESRP Runs\EXCH2\Stress\Stress 2015 2 24 0 10 38.blg has 5750 samples.	
2/25/2015 12:14:34 AM Creating test report	2/25/2015 12:14:34 AM C:\Aiith\ESRP.Runs\EXCH2\Stress\Stress 2015 2 24 0 10 38.blg has 5750 samples.
	2/25/2015 12:14:34 AM Creating test report

33 Dell PowerEdgeR730xd 10,000 Mailbox Resiliency Exchange 2013 Storage Solution

2/25/2015 12:15:25 AM Instance3296.1 has 14.9 for I/O Database Reads Average Latency.
2/25/2015 12:15:25 AM Instance3296.1 has 0.1 for I/O Log Writes Average Latency.
2/25/2015 12:15:25 AM Instance3296.1 has 0.1 for I/O Log Reads Average Latency.
2/25/2015 12:15:25 AM Instance3296.2 has 15.8 for I/O Database Reads Average Latency.
2/25/2015 12:15:25 AM Instance3296.2 has 0.1 for I/O Log Writes Average Latency.
2/25/2015 12:15:25 AM Instance3296.2 has 0.1 for I/O Log Reads Average Latency.
2/25/2015 12:15:25 AM Instance3296.3 has 14.9 for I/O Database Reads Average Latency.
2/25/2015 12:15:25 AM Instance3296.3 has 0.1 for I/O Log Writes Average Latency.
2/25/2015 12:15:25 AM Instance3296.3 has 0.1 for I/O Log Reads Average Latency.
2/25/2015 12:15:25 AM Instance3296.4 has 15.5 for I/O Database Reads Average Latency.
2/25/2015 12:15:25 AM Instance3296.4 has 0.1 for I/O Log Writes Average Latency.
2/25/2015 12:15:25 AM Instance3296.4 has 0.1 for I/O Log Reads Average Latency.
2/25/2015 12:15:25 AM Instance3296.5 has 15.4 for I/O Database Reads Average Latency.
2/25/2015 12:15:25 AM Instance3296.5 has 0.1 for I/O Log Writes Average Latency.
2/25/2015 12:15:25 AM Instance3296.5 has 0.1 for I/O Log Reads Average Latency.
2/25/2015 12:15:25 AM Instance3296.6 has 14.8 for I/O Database Reads Average Latency.
2/25/2015 12:15:25 AM Instance3296.6 has 0.1 for I/O Log Writes Average Latency.
2/25/2015 12:15:25 AM Instance3296.6 has 0.1 for I/O Log Reads Average Latency.
2/25/2015 12:15:25 AM Instance3296.7 has 15.6 for I/O Database Reads Average Latency.
2/25/2015 12:15:25 AM Instance3296.7 has 0.1 for I/O Log Writes Average Latency.
2/25/2015 12:15:25 AM Instance3296.7 has 0.1 for I/O Log Reads Average Latency.
2/25/2015 12:15:25 AM Instance3296.8 has 14.9 for I/O Database Reads Average Latency.
2/25/2015 12:15:25 AM Instance3296.8 has 0.1 for I/O Log Writes Average Latency.
2/25/2015 12:15:25 AM Instance3296.8 has 0.1 for I/O Log Reads Average Latency.
2/25/2015 12:15:25 AM Instance3296.9 has 14.5 for I/O Database Reads Average Latency.
2/25/2015 12:15:25 AM Instance3296.9 has 0.1 for I/O Log Writes Average Latency.
2/25/2015 12:15:25 AM Instance3296.9 has 0.1 for I/O Log Reads Average Latency.
2/25/2015 12:15:25 AM Instance3296.10 has 15.1 for I/O Database Reads Average Latency.
2/25/2015 12:15:25 AM Instance3296.10 has 0.1 for I/O Log Writes Average Latency.
2/25/2015 12:15:25 AM Instance3296.10 has 0.1 for I/O Log Reads Average Latency.
2/25/2015 12:15:25 AM Test has 0 Maximum Database Page Fault Stalls/sec.
2/25/2015 12:15:25 AM The test has 0 Database Page Fault Stalls/sec samples higher than 0.
2/25/2015 12:15:25 AM <u>C:\Ajith\ESRP Runs\EXCH2\Stress\Stress 2015 2 24 0 10 38.xml</u> has 5735 samples queried.

C Database Backup Test Result Report

C.1 Server 1

Microsoft Exchange Jetstress 2013

Database backup Test Result Report

Database Backup S	tatistics - All		
Database Instance	Database Size (MBytes)	Elapsed Backup Time	MBytes Transferred/sec
Instance4680.1	1549600.03	02:08:37	200.80
Instance4680.2	1549592.03	02:19:14	185.49
Instance4680.3	1549600.03	02:08:12	201.45
Instance4680.4	1549608.03	02:21:18	182.77
Instance4680.5	1549560.03	02:22:24	181.34
Instance4680.6	1549576.03	02:08:03	201.68
Instance4680.7	1549600.03	02:12:48	194.48
Instance4680.8	1549632.03	02:22:54	180.73
Instance4680.9	1549592.03	02:12:19	195.18
Instance4680.10	1549592.03	02:23:41	179.74
Avg			190.37
Sum			1903.66

Jetstress System Parameters

Thread Count	21
Minimum Database Cache	320.0 MB
Maximum Database Cache	2560.0 MB
Insert Operations	40%
Delete Operations	20%
Replace Operations	5%
Read Operations	35%
Lazy Commits	70%

Database Configuration

Instance4680.1	Log path: C:\VOL1\Log\Log-DB01 Database: C:\VOL1\Database\DB01\Jetstress001001.edb
Instance4680.2	Log path: C:\VOL1\Log\Log-DB02 Database: C:\VOL1\Database\DB02\Jetstress002001.edb
Instance4680.3	Log path: C:\VOL2\Log\Log-DB03 Database: C:\VOL2\Database\DB03\Jetstress003001.edb
Instance4680.4	Log path: C:\VOL2\Log\Log-DB04 Database: C:\VOL2\Database\DB04\Jetstress004001.edb
Instance4680.5	Log path: C:\VOL3\Log\Log-DB05 Database: C:\VOL3\Database\DB05\Jetstress005001.edb
Instance4680.6	Log path: C:\VOL3\Log\Log-DB06 Database: C:\VOL3\Database\DB06\Jetstress006001.edb
Instance4680.7	Log path: C:\VOL4\Log\Log-DB07 Database: C:\VOL4\Database\DB07\Jetstress007001.edb
Instance4680.8	Log path: C:\VOL4\Log\Log-DB08 Database: C:\VOL4\Database\DB08\Jetstress008001.edb
Instance4680.9	Log path: C:\VOL5\Log\Log-DB09 Database: C:\VOL5\Database\DB09\Jetstress009001.edb

Instance4680.10 Log path: C:\VOL5\Log\Log-DB10 Database: C:\VOL5\Database\DB10\Jetstress010001.edb

MSExchange Database ==> Instances	I/O Database Reads Average Latency (msec)	I/O Database Writes Average Latency (msec)	I/O Database Reads/sec	I/O Database Writes/sec	I/O Database Reads Average Bytes	I/O Database Writes Average Bytes	I/O Log Reads Average Latency (msec)	I/O Log Writes Average Latency (msec)	I/O Log Reads/sec	I/O Log Writes/sec	I/O Log Reads Average Bytes	I/O Log Writes Average Bytes
Instance4680.1	2.105	0.000	803.152	0.000	262144.000	0.000	0.000	0.000	0.000	0.000	0.000	0.000
Instance4680.2	2.017	0.000	741.946	0.000	262144.000	0.000	0.000	0.000	0.000	0.000	0.000	0.000
Instance4680.3	2.207	0.000	805.943	0.000	262144.000	0.000	0.000	0.000	0.000	0.000	0.000	0.000
Instance4680.4	2.055	0.000	731.153	0.000	262144.000	0.000	0.000	0.000	0.000	0.000	0.000	0.000
Instance4680.5	2.104	0.000	725.456	0.000	262144.000	0.000	0.000	0.000	0.000	0.000	0.000	0.000
Instance4680.6	2.415	0.000	807.276	0.000	262144.000	0.000	0.000	0.000	0.000	0.000	0.000	0.000
Instance4680.7	2.857	0.000	778.006	0.000	262144.000	0.000	0.000	0.000	0.000	0.000	0.000	0.000
Instance4680.8	2.172	0.000	722.995	0.000	262144.000	0.000	0.000	0.000	0.000	0.000	0.000	0.000
Instance4680.9	2.877	0.000	781.641	0.000	262144.000	0.000	0.000	0.000	0.000	0.000	0.000	0.000
Instance4680.10	2.232	0.000	718.829	0.000	262144.000	0.000	0.000	0.000	0.000	0.000	0.000	0.000

Host System Performance

ctional 1/0 Perfor

Counter	Average	Minimum	Maximum
% Processor Time	0.693	0.096	0.847
Available MBytes	187271.906	187260.000	187287.000
Free System Page Table Entries	16477450.920	16477160.000	16477667.000
Transition Pages RePurposed/sec	0.000	0.000	0.000
Pool Nonpaged Bytes	150734569.700	150724608.000	150786048.000
Pool Paged Bytes	150881754.537	150786048.000	151003136.000
Database Page Fault Stalls/sec	0.000	0.000	0.000

 Test Log

 2/25/2015 7:07:59 AM - Preparing for testing ar.

 2/25/2015 7:05:09 AM - Attaching databases ...

 2/25/2015 7:05:09 AM - Preparations for testing are complete.

 2/25/2015 7:05:09 AM - Backing up databases ...

 2/25/2015 7:05:00 AM - Creating test report ...

 Database ...

 2/25/2015 9:32:02 AM - Creating test report ...

C.2 Server 2

,

Microsoft Exchange Jetstress 2013

Database backup Test Result Report

Database Backup S	tatistics - All		
Database Instance	Database Size (MBytes)	Elapsed Backup Time	MBytes Transferred/sec
Instance4768.1	1543384.03	02:06:47	202.87
Instance4768.2	1543408.03	02:21:41	181.55
Instance4768.3	1543392.03	02:06:47	202.89
Instance4768.4	1543400.03	02:21:09	182.22
Instance4768.5	1543384.03	02:23:08	179.71
Instance4768.6	1543400.03	02:09:14	199.04
Instance4768.7	1543408.03	02:21:48	181.39
Instance4768.8	1543376.03	02:09:16	198.99
Instance4768.9	1543400.03	02:09:06	199.25
Instance4768.10	1543408.03	02:20:33	183.00
Avg			191.09
Sum			1910.90

Jetstress System Parameters

21
320.0 MB
2560.0 MB
40%
20%
5%
35%
70%

Database Configuration

Instance4768.1	Log path: C:\VOL1\Log\Log-DB01 Database: C:\VOL1\Database\DB01\Jetstress001001.edb
Instance4768.2	Log path: C:\VOL1\Log\Log-DB02 Database: C:\VOL1\Database\DB02\Jetstress002001.edb
Instance4768.3	Log path: C:\VOL2\Log\Log-DB03 Database: C:\VOL2\Database\DB03\Jetstress003001.edb
Instance4768.4	Log path: C:\VOL2\Log\Log-DB04 Database: C:\VOL2\Database\DB04\Jetstress004001.edb
Instance4768.5	Log path: C:\VOL3\Log\Log-DB05 Database: C:\VOL3\Database\DB05\Jetstress005001.edb
Instance4768.6	Log path: C:\VOL3\Log\Log-DB06 Database: C:\VOL3\Database\DB06\Jetstress006001.edb
Instance4768.7	Log path: C:\VOL4\Log\Log-DB07 Database: C:\VOL4\Database\DB07\Jetstress007001.edb
Instance4768.8	Log path: C:\VOL4\Log\Log-DB08 Database: C:\VOL4\Database\DB08\Jetstress008001.edb
Instance4768.9	Log path: C:\VOL5\Log\Log-DB09 Database: C:\VOL5\Database\DB09\Jetstress009001.edb
Instance4768.10	Log path: C:\VOL5\Log\Log-DB10 Database: C:\VOL5\Database\DB10\Jetstress010001.edb

Transactional I/O Performan	ce											
MSExchange Database ==> Instances	I/O Database Reads Average Latency (msec)	I/O Database Writes Average Latency (msec)	I/O Database Reads/sec			I/O Database Writes Average Bytes	I/O Log Reads Average Latency (msec)	I/O Log Writes Average Latency (msec)	I/O Log Reads/sec	I/O Log Writes/sec		I/O Log Writes Average Bytes
Instance4768.1	2.510	0.000	811.539	0.000	262144.000	0.000	0.000	0.000	0.000	0.000	0.000	0.000
Instance4768.2	2.008	0.000	726.020	0.000	262144.000	0.000	0.000	0.000	0.000	0.000	0.000	0.000
Instance4768.3	1.980	0.000	811.676	0.000	262144.000	0.000	0.000	0.000	0.000	0.000	0.000	0.000
Instance4768.4	1.911	0.000	729.218	0.000	262144.000	0.000	0.000	0.000	0.000	0.000	0.000	0.000
Instance4768.5	2.013	0.000	719.045	0.000	262144.000	0.000	0.000	0.000	0.000	0.000	0.000	0.000
Instance4768.6	2.179	0.000	796.456	0.000	262144.000	0.000	0.000	0.000	0.000	0.000	0.000	0.000
Instance4768.7	1.979	0.000	725.505	0.000	262144.000	0.000	0.000	0.000	0.000	0.000	0.000	0.000
Instance4768.8	2.215	0.000	796.383	0.000	262144.000	0.000	0.000	0.000	0.000	0.000	0.000	0.000
Instance4768.9	2.156	0.000	799.247	0.000	262144.000	0.000	0.000	0.000	0.000	0.000	0.000	0.000
Instance4768.10	2.041	0.000	732.160	0.000	262144.000	0.000	0.000	0.000	0.000	0.000	0.000	0.000

Host System Performance

Counter	Average	Minimum	Maximum
% Processor Time	1.623	0.219	1.884
Available MBytes	187287.382	187285.000	187289.000
Free System Page Table Entries	16480650.705	16480431.000	16480855.000
Transition Pages RePurposed/sec	0.000	0.000	0.000
Pool Nonpaged Bytes	138122552.589	138096640.000	138194944.000
Pool Paged Bytes	118928078.596	118849536.000	119005184.000
Database Page Fault Stalls/sec	0.000	0.000	0.000

7:11:38 AM 7:11:48 AM 7:11:48 AM 7:12:00 AM

 Preparing for testing ...
 Attaching databases ...
 Preparations for testing
 Performance logging s 30000 ms)

e logging has ended. 58.1 (100% or of the second second

. ed), Instance4768.2 (100% processed), Instance4768.3 (100% proce 6 processed) and Instance4768.10 (100% processed) Backun\DatabaseBackup_2015_2_25_7_11_48.blg has 285 samples. ed), Instance4768.4 (100% processed), Instance4768.5 (100% processed), Instance4768.6 (100% processed), Instance4768.7 (100% processed),

Soft Recovery test Result Report D

Server 1 D.1

Microsoft Exchange Jetstress 2013

SoftRecovery Test Result Report

Database Instance	Log files replayed	Elapsed seconds
Instance6520.1	502	1377.4360926
Instance6520.2	508	1366.0676875
Instance6520.3	501	1386.4891691
Instance6520.4	503	1364.2764638
Instance6520.5	503	1362.4637048
Instance6520.6	501	1391.1315196
Instance6520.7	505	1408.0685804
Instance6520.8	506	1394.7375953
Instance6520.9	503	1399.644724
Instance6520.10	505	1378.7240416
Avg	503	1382.904
Sum	5037	13829.0395787

Database Configur	ation
Instance6520.1	Log path: C:\VOL1\Log\Log-DB01 Database: C:\VOL1\Database\DB01\Jetstress001001.edb
Instance6520.2	Log path: C:\VOL1\Log\Log-DB02 Database: C:\VOL1\Database\DB02\Jetstress002001.edb
Instance6520.3	Log path: C:\VOL2\Log\Log-DB03 Database: C:\VOL2\Database\DB03\Jetstress003001.edb
Instance6520.4	Log path: C:\VOL2\Log\Log-DB04 Database: C:\VOL2\Database\DB04\Jetstress004001.edb
Instance6520.5	Log path: C:\VOL3\Log\Log-DB05 Database: C:\VOL3\Database\DB05\Jetstress005001.edb
Instance6520.6	Log path: C:\VOL3\Log\Log-DB06 Database: C:\VOL3\Database\DB06\Jetstress006001.edb
Instance6520.7	Log path: C:\VOL4\Log\Log-DB07 Database: C:\VOL4\Database\DB07\Jetstress007001.edb
Instance6520.8	Log path: C:\VOL4\Log\Log-DB08 Database: C:\VOL4\Database\DB08\Jetstress008001.edb
Instance6520.9	Log path: C:\VOL5\Log\Log-DB09 Database: C:\VOL5\Database\DB09\Jetstress009001.edb

Instance6520.10 Log path: C:\VOL5\Log\Log-DB10 Database: C:\VOL5\Database\DB10\Jetstress010001.edb

Transactional I/O Performa	nce											
MSExchange Database ==> Instances	I/O Database Reads Average Latency (msec)	I/O Database Writes Average Latency (msec)	I/O Database Reads/sec	I/O Database Writes/sec	I/O Database Reads Average Bytes	I/O Database Writes Average Bytes	s I/O Log Reads Average Latency (msec)	I/O Log Writes Average Latency (msec)	I/O Log Reads/sec	I/O Log Writes/sec	I/O Log Reads Average Bytes	I/O Log Writes Average Bytes
Instance6520.1	27.795	6.983	157.969	1.455	37940.743	32768.000	5.093	0.000	1.819	0.000	209823.263	0.000
Instance6520.2	27.214	7.283	159.756	1.486	37862.287	32768.000	9.011	0.000	1.857	0.000	209744.356	0.000
Instance6520.3	27.858	6.735	157.110	1.441	37931.612	32768.000	4.894	0.000	1.801	0.000	209665.945	0.000
Instance6520.4	27.436	6.936	159.585	1.471	37924.800	32768.000	9.417	0.000	1.839	0.000	209689.348	0.000
Instance6520.5	27.399	6.321	159.513	1.475	37868.563	32768.000	10.335	0.000	1.844	0.000	209675.737	0.000
Instance6520.6	27.917	6.741	157.580	1.437	37936.073	32672.744	5.938	0.000	1.796	0.000	209108.072	0.000
Instance6520.7	28.229	7.026	155.537	1.433	37924.484	32674.109	6.047	0.000	1.792	0.000	209127.146	0.000
Instance6520.8	27.462	6.464	159.028	1.447	37976.657	32768.000	9.371	0.000	1.809	0.000	209714.988	0.000
Instance6520.9	27.812	6.240	157.728	1.433	37862.840	32673.568	5.463	0.000	1.798	0.000	209140.709	0.000
Instance6520.10	27.318	6.735	159.426	1.464	37951.016	32768.000	9.498	0.000	1.830	0.000	209741.502	0.000

Background Database Maintenance I/O Performance

MSExchange Database ==> Instances Database Maintenance IO Reads/sec Database Maintenance IO Reads Average Bytes Instance6520.1 0.000 0.000 0.000 0.000 Instance6520.2 Instance6520.3 0.000 0.000 Instance6520.4 0.000 0.000 Instance6520.5 0.000 0.000 Instance6520.6 0.000 0.000 Instance6520.7 0.000 0.000 Instance6520.8 0.000 0.000 Instance6520.9 0.000 0.000 0.000 0.000 Instance6520.10

MSExchange Database ==> Instances	I/O Database Reads Average Latency (msec)	I/O Database Writes Average Latency (msec)	I/O Database Reads/sec	I/O Database Writes/sec		I/O Database Writes Average Bytes	I/O Log Reads Average Latency (msec)	I/O Log Writes Average Latency (msec)	I/O Log Reads/sec	I/O Log Writes/sec	I/O Log Reads Average Bytes	I/O Log Writes Average Bytes
Instance6520.1	27.795	6.983	157.969	1.455	37940.743	32768.000	5.093	0.000	1.819	0.000	209823.263	0.000
Instance6520.2	27.214	7.283	159.756	1.486	37862.287	32768.000	9.011	0.000	1.857	0.000	209744.356	0.000
Instance6520.3	27.858	6.735	157.110	1.441	37931.612	32768.000	4.894	0.000	1.801	0.000	209665.945	0.000
Instance6520.4	27.436	6.936	159.585	1.471	37924.800	32768.000	9.417	0.000	1.839	0.000	209689.348	0.000
Instance6520.5	27.399	6.321	159.513	1.475	37868.563	32768.000	10.335	0.000	1.844	0.000	209675.737	0.000
Instance6520.6	27.917	6.741	157.580	1.437	37936.073	32672.744	5.938	0.000	1.796	0.000	209108.072	0.000
Instance6520.7	28.229	7.026	155.537	1.433	37924.484	32674.109	6.047	0.000	1.792	0.000	209127.146	0.000
Instance6520.8	27.462	6.464	159.028	1.447	37976.657	32768.000	9.371	0.000	1.809	0.000	209714.988	0.000
Instance6520.9	27.812	6.240	157.728	1.433	37862.840	32673.568	5.463	0.000	1.798	0.000	209140.709	0.000
Instance6520.10	27.318	6.735	159.426	1.464	37951.016	32768.000	9.498	0.000	1.830	0.000	209741.502	0.000

Counter	Average	Minimum	Maximum
% Processor Time	0.230	0.000	0.685
Available MBytes	184667.597	184550.000	187131.000
Free System Page Table Entries	16477397.194	16477103.000	16477652.000
Transition Pages RePurposed/sec	0.000	0.000	0.000
Pool Nonpaged Bytes	151890856.229	151883776.000	151900160.000
Pool Paged Bytes	152171806.720	152170496.000	152178688.000
Database Page Fault Stalls/sec	0.000	0.000	0.000

Test Log
2/25/2015 11:21:24 AM Preparing for testing
2/25/2015 11:21:34 AM - Matching databases 2/25/2015 11:21:34 AM - Matching databases
2/25/2015 11:21:34 AM -> Preparations for testing are complete. 2/25/2015 11:21:34 AM -> Starting transaction dispatch .
2/25/2015 11:21:35 AM Database cache settings: (minimum: 320.0 MB, maximum: 2.5 GB)
2/25/2015 11:21:35 AM Database flush thresholds: (start: 25.6 MB, stop: 51.2 MB)
2/25/2015 11:21:45 AM - Database read latency thresholds: (average: 20 msec/read), maximum: 100 msec/read). 2/25/2015 11:21:45 AM - Log write latency thresholds: (average: 10 msec/read, maximum: 100 msec/read).
2/25/2013 11:21:46 AM — Operation Mix: Beastra 30%, Deleta 20%, Reads 33%, Lay Commits 70%.
2/25/2015 11:21:46 AM Performance logging started (interval: 15000 ms).
2/25/2015 11:21:46 AM - Generating log files 2/25/2015 11:21:46 AM - Generating log files 2/25/2015 12:15 FM - <://vol.11.(opl.og-bB05 (100.4% generated), C:\V0L1\log\Log-bB02 (101.6% generated), C:\V0L2\Log\Log-bB04 (100.6% generated), C:\V0L3\Log\Log-bB05 (100.4% generated), C:\V0L3\Log\Log-bB04 (100.6% generated), C:\V0L3\Log\Log-bB05 (100.4% generated), C:\V0L3\Log\Log-bB04 (100.6% generated), C:\V0L3\Log\Log-bB05 (100.4% generat
2/25/015 1:52:15 PH ~- C: VVDL/Log/Log/Do/DBUT (100.4%) generated), C: VVDL/Log/Log-DBUT (101.0%) generated), C: VVDL/Log/Log-DBUT (100.4%) generated), C: V
2/25/2015 1:32:16 PM Performance logging has ended.
2/25/2015 1:32:16 PM - JetInterop batch transaction stats: 17046, 1704
2/25/2015 1:32:16 PM ~ Displacting darbacone ends.
2/25/2015 1:32:34 PM Instance6520.1 (complete), Instance6520.2 (complete), Instance6520.3 (complete), Instance6520.4 (complete), Instance6520.5 (complete), Instance6520.7 (complete), Instance6520.8 (complete), Instance6520.9 (complete) and
Instance5520.10 (complete) 2/25/2015 12:324 PM (x)kith/ESRP Run/EXCH1\Soft Recovery\Performance 2015 2.25 11.21.45.blo has 521 samoles.
2/25/2015 1:32:34 PM ~ CI_VAIITUSEX NUISEXANI (Soft Recovery Vertormance 2015 2 25 11 - 21 - 45.00) nas 521 samples. 2/25/2015 1:32:34 PM ~ Creation test report
2/25/2015 1:32:37 PM Instance6520.1 has 15.8 for I/O Database Reads Average Latency.
2/25/2015 1:32:37 PM Instance6520.1 has 0.1 for I/O Log Writes Average Latency.
2/25/2015 1:32:37 PM Instance6520.1 has 0.1 for I/O Log Reads Average Latency.
2/25/2015 1:32:37 PM - Instance02201 has 01 0 / 0 Cog Reads Average Latency.
2/25/2015 1:32:37 PM Instance6520.2 has 0.1 for I/O Log Writes Average Latency.
2/25/2015 1:32:37 PM Instance6520.2 has 0.1 for I/O Log Reads Average Latency.
2/25/2015 1:32:37 PM Instance6520.3 has 15.9 for I/O Database Reads Average Latency.
2/25/2015 1:32:37 PM Instance6520.3 has 0.1 for I/O Log Writes Average Latency.
2/25/2015 1:32:37 PM Instance6520.3 has 0.1 for I/O Log Reads Average Latency.
2/25/2015 1:32:37 PM Instance6520.4 has 16.2 for I/O Database Reads Average Latency.
2/25/2015 1:32:37 PM Instance6520.4 has 0.1 for 1/0 Log Writes Average Latency.
2/25/2015 1:32:37 PM Instance6520.4 has 0.1 for I/O Log Reads Average Latency.
2/25/2015 1:32:37 PM Instance6520.5 has 16.1 for I/O Database Reads Average Latency.
2/25/2015 1:32:37 PM Instance6520.5 has 0.1 for I/O Log Writes Average Latency.
2/25/2015 1:32:37 PM Instance6520.5 has 0.1 for I/O Log Reads Average Latency.
2/25/2015 1:32:37 PM Instance6520.6 has 15.8 for I/O Database Reads Average Latency.
2/25/2015 1:32:37 PM Instance6520.6 has 0.1 for I/O Log Writes Average Latency.
2/25/2015 1:32:37 PM Instance6520.6 has 0.1 for I/O Log Reads Average Latency.
2/25/2015 1:32:37 PT Instance6520.7 has 15.7 for I/O Database Reads Average Latency.
2/25/2015 1:32:37 PM Instance6520.7 has 0.1 for I/O Log Writes Average Latency.
2/25/2015 1:32:37 PM Instance6520.7 has 0.1 for I/O Log Reads Average Latency.
2/25/2015 1:32:37 PM Instance6520.8 has 16.0 for I/O Database Reads Average Latency.
2/25/2015 1:32:37 PM Instance6520.8 has 0.1 for I/O Log Writes Average Latency.
2/25/2015 1:32:37 PM Instance6520.8 has 0.1 for I/O Log Reads Average Latency.
2/25/2015 1:32:37 PM Instance6520.9 has 14.9 for I/O Database Reads Average Latency.
2/25/2015 1:32:37 PM Instance6520.9 has 0.1 for I/O Log Writes Average Latency.
2/25/2015 1:22:37 PM - Instance522.9 has 0.1 for I/O Log Winkes Average Latency.
2/25/2015 1:32:37 PM Instance6520.10 has 15.2 for I/O Database Reads Average Latency.
2/25/2015 1:32:37 PM Instance6520.10 has 0.1 for I/O Log Writes Average Latency.
2/25/2015 1:32:37 PM Instance6520.10 has 0.1 for I/O Log Reads Average Latency.
2/25/2015 1:32:37 PM Test has 0 Maximum Database Page Fault Stalls/sec.
2/25/2015 1:32:37 PM The test has 0 Database Page Fault Stalls/sec samples higher than 0.

2/25/2015 1:32:37 PM C:\Ajith\ESRP Runs\EXCH1\Soft Recovery\Performance 2015 2 25 11 21 45.xml has 520 samples queried.	
2/25/2015 1:32:37 PM C:\Ajith\ESRP Runs\EXCH1\Soft Recovery\Performance 2015 2 25 11 21 4S.html was saved.	
2/25/2015 1:32:38 PM Performance logging started (interval: 4000 ms).	
2/25/2015 1:32:38 PM Recovering databases	
2/25/2015 1:56:07 PM Performance logging has ended.	
2/25/2015 1:56:07 PM Instance6520.1 (1377.4360926), Instance6520.2 (1366.0676875), Instance6520.3 (1386.4891691), Instance6520.4 (1364.2764638), Instance6520.5 (1362.4637048), Instance6520.6 (1391.1315196),	Instance6520.7 (1408.0685804), Instance6520.8
(1394.7375953), Instance6520.9 (1399.644724) and Instance6520.10 (1378.7240416)	
	to System in Control Panel to activate Windows.
2/25/2015 1:56:07 PM Creating test report	

D.2 Server 2

Microsoft Exchange Jetstress 2013

SoftRecovery Test Result Report

Soft-Recovery Statistics - All

Database Instance	Log files replayed	Elapsed seconds
Instance3664.1	505	1368.3761193
Instance3664.2	501	1356.7889787
Instance3664.3	508	1395.4351006
Instance3664.4	509	1378.9082173
Instance3664.5	511	1395.4351006
Instance3664.6	508	1402.1285273
Instance3664.7	507	1388.7271552
Instance3664.8	504	1402.1285273
Instance3664.9	509	1393.3693988
Instance3664.10	512	1373.7821916
Avg	507	1385.508
Sum	5074	13855.0793167

Database Configuration

Transactional I/O Performance

Instance3664.1	Log path: C:\VOL1\Log\Log-DB01 Database: C:\VOL1\Database\DB01\Jetstress001001.edb
Instance3664.2	Log path: C:\VOL1\Log\Log-DB02 Database: C:\VOL1\Database\DB02\Jetstress002001.edb
Instance3664.3	Log path: C:\VOL2\Log\Log-DB03 Database: C:\VOL2\Database\DB03\Jetstress003001.edb
Instance3664.4	Log path: C:\VOL2\Log\Log-DB04 Database: C:\VOL2\Database\DB04\Jetstress004001.edb
Instance3664.5	Log path: C:\VOL3\Log\Log-DB05 Database: C:\VOL3\Database\DB05\Jetstress005001.edb
Instance3664.6	Log path: C:\VOL3\Log\Log-DB06 Database: C:\VOL3\Database\DB06\Jetstress006001.edb
Instance3664.7	Log path: C:\VOL4\Log\Log-DB07 Database: C:\VOL4\Database\DB07\Jetstress007001.edb
Instance3664.8	Log path: C:\VOL4\Log\Log-DB08 Database: C:\VOL4\Database\DB08\Jetstress008001.edb
Instance3664.9	Log path: C:\VOL5\Log\Log-DB09 Database: C:\VOL5\Database\DB09\Jetstress009001.edb
Instance3664.10	D Log path: C:\VOL5\Log\Log-DB10 Database: C:\VOL5\Database\DB10\Jetstress010001.edb

MSExchange Database ==> Instances	I/O Database Reads Average Latency (msec)	I/O Database Writes Average Latency (msec)	I/O Database Reads/sec	I/O Database Writes/sec	I/O Database Reads Average Bytes		I/O Log Reads Average Latency (msec)	I/O Log Writes Average Latency (msec)	I/O Log Reads/sec	I/O Log Writes/sec	I/O Log Reads Average Bytes	I/O Log Writes Average Bytes
Instance3664.1	27.631	6.435	159.473	1.475	38180.749	32768.000	5.161	0.000	1.850	0.000	209717.398	0.000
Instance3664.2	27.665	6.838	160.028	1.476	38040.068	32768.000	8.853	0.000	1.845	0.000	209698.718	0.000
Instance3664.3	28.375	6.434	155.672	1.452	38078.569	32768.000	6.548	0.000	1.815	0.000	209664.477	0.000
Instance3664.4	27.565	6.795	159.390	1.475	38206.910	32768.000	9.257	0.000	1.843	0.000	209715.200	0.000
Instance3664.5	27.695	7.052	157.766	1.463	38167.904	32768.000	10.465	0.000	1.829	0.000	209687.077	0.000
Instance3664.6	28.028	6.388	156.803	1.446	38189.897	32768.000	5.641	0.000	1.808	0.000	209722.961	0.000
Instance3664.7	27.745	6.816	159.193	1.459	38190.235	32768.000	10.152	0.000	1.830	0.000	209756.110	0.000
Instance3664.8	28.333	6.614	154.878	1.435	38178.733	32768.000	5.266	0.000	1.793	0.000	209654.370	0.000
Instance3664.9	28.095	7.319	156.138	1.460	38136.810	32768.000	5.612	0.000	1.825	0.000	209720.431	0.000
Instance3664.10	27.704	7.164	158.907	1.488	38098.267	32768.000	10.183	0.000	1.860	0.000	209725.815	0.000

Background Database Maintenance I/O Performance

MSExchange Database ==> Instances	Database Maintenance IO Reads/sec	Database Maintenance IO Reads Average Bytes
Instance3664.1	0.000	0.000
Instance3664.2	0.000	0.000
Instance3664.3	0.000	0.000
Instance3664.4	0.000	0.000
Instance3664.5	0.000	0.000
Instance3664.6	0.000	0.000
Instance3664.7	0.000	0.000
Instance3664.8	0.000	0.000
Instance3664.9	0.000	0.000
Instance3664.10	0.000	0.000

MSExchange Database ==> Instances	I/O Database Reads Average Latency (msec)	I/O Database Writes Average Latency (msec)	I/O Database Reads/sec		I/O Database Reads Average Bytes		I/O Log Reads Average Latency (msec)	I/O Log Writes Average Latency (msec)	I/O Log Reads/sec	I/O Log Writes/sec	I/O Log Reads Average Bytes	I/O Log Writes Average Bytes
Instance3664.1	27.631	6.435	159.473	1.475	38180.749	32768.000	5.161	0.000	1.850	0.000	209717.398	0.000
Instance3664.2	27.665	6.838	160.028	1.476	38040.068	32768.000	8.853	0.000	1.845	0.000	209698.718	0.000
Instance3664.3	28.375	6.434	155.672	1.452	38078.569	32768.000	6.548	0.000	1.815	0.000	209664.477	0.000
Instance3664.4	27.565	6.795	159.390	1.475	38206.910	32768.000	9.257	0.000	1.843	0.000	209715.200	0.000
Instance3664.5	27.695	7.052	157.766	1.463	38167.904	32768.000	10.465	0.000	1.829	0.000	209687.077	0.000
Instance3664.6	28.028	6.388	156.803	1.446	38189.897	32768.000	5.641	0.000	1.808	0.000	209722.961	0.000
Instance3664.7	27.745	6.816	159.193	1.459	38190.235	32768.000	10.152	0.000	1.830	0.000	209756.110	0.000
Instance3664.8	28.333	6.614	154.878	1.435	38178.733	32768.000	5.266	0.000	1.793	0.000	209654.370	0.000
Instance3664.9	28.095	7.319	156.138	1.460	38136.810	32768.000	5.612	0.000	1.825	0.000	209720.431	0.000
Instance3664.10	27.704	7.164	158.907	1.488	38098.267	32768.000	10.183	0.000	1.860	0.000	209725.815	0.000

Counter	Average	Minimum	Maximum
% Processor Time	0.574	0.000	1.551
Available MBytes	184672.066	184553.000	187143.000
Free System Page Table Entries	16480414.553	16480126.000	16480612.000
Transition Pages RePurposed/sec	0.000	0.000	0.000
Pool Nonpaged Bytes	138617622.870	138588160.000	138674176.000
Pool Paged Bytes	119514669.741	119492608.000	119541760.000
Database Page Fault Stalls/sec	0.000	0.000	0.000

Total I/O Performance

 2/25/2015
 11:24:23 AM - Freparing for testing ...

 2/25/2015
 11:24:23 AM - Preparing for testing are complete.

 2/25/2015
 11:24:23 AM - Preparing for testing are complete.

 2/25/2015
 11:24:23 AM - Preparing for testing are complete.

 2/25/2015
 11:24:23 AM - Preparing for testing are complete.

 2/25/2015
 11:24:23 AM - Database flash thresholds: (average.2 masc/read.

 2/25/2015
 11:24:23 AM - Database flash thresholds: (average.2 masc/read.

 2/25/2015
 11:24:23 AM - Database flash thresholds: (average.2 masc/read.

 2/25/2015
 11:24:23 AM - Database flash thresholds: (average.2 masc/read.

 2/25/2015
 11:24:23 AM - Database flash thresholds: (average.2 masc/read.

 2/25/2015
 11:24:23 AM - Database flash thresholds: (average.2 masc/read.

 2/25/2015
 11:24:24 AM - Formations loging and area.

 2/25/2015
 11:24:34 AM - Generating log files ...

 2/25/2015
 11:24:34 AM - Generating log files ...

 2/25/2015
 11:24:24 AM - Formation loging area.

 2/25/2015
 12:24:24:24

 2/25/2015
 12:24:24

 2/25/2015
 12:24:24

 2/25/2015
 12:24:24

 2/25/2015
 12:24:24
 Formation login generated).</td

2/25/2015 1:35:42 PM Instance3664.1 has 15.8 for I/O Database Reads Average Latency.
2/25/2015 1:35:42 PM Instance3664.1 has 0.1 for I/O Log Writes Average Latency.
2/25/2015 1:35:42 PM Instance3664.1 has 0.1 for I/O Log Reads Average Latency.
2/25/2015 1:35:42 PM Instance3664.2 has 16.1 for I/O Database Reads Average Latency.
2/25/2015 1:35:42 PM Instance3664.2 has 0.1 for I/O Log Writes Average Latency.
2/25/2015 1:35:42 PM Instance3664.2 has 0.1 for I/O Log Reads Average Latency.
2/25/2015 1:35:42 PM Instance3664.3 has 15.6 for I/O Database Reads Average Latency.
2/25/2015 1:35:42 PM Instance3664.3 has 0.1 for I/O Log Writes Average Latency.
2/25/2015 1:35:42 PM Instance3664.3 has 0.1 for I/O Log Reads Average Latency.
2/25/2015 1:35:42 PM Instance3664.4 has 15.8 for I/O Database Reads Average Latency.
2/25/2015 1:35:42 PM Instance3664.4 has 0.1 for I/O Log Writes Average Latency.
2/25/2015 1:35:42 PM Instance3664.4 has 0.1 for I/O Log Reads Average Latency.
2/25/2015 1:35:42 PM Instance3664.5 has 15.5 for I/O Database Reads Average Latency.
2/25/2015 1:35:42 PM Instance3664.5 has 0.1 for I/O Log Writes Average Latency.
2/25/2015 1:35:42 PM Instance3664.5 has 0.1 for I/O Log Reads Average Latency.
2/25/2015 1:35:42 PM Instance3664.6 has 15.4 for I/O Database Reads Average Latency.
2/25/2015 1:35:42 PM Instance3664.6 has 0.1 for I/O Log Writes Average Latency.
2/25/2015 1:35:42 PM Instance3664.6 has 0.1 for I/O Log Reads Average Latency.
2/25/2015 1:35:42 PM Instance3664.7 has 15.9 for I/O Database Reads Average Latency.
2/25/2015 1:35:42 PM Instance3664.7 has 0.1 for I/O Log Writes Average Latency.
2/25/2015 1:35:42 PM Instance3664.7 has 0.1 for I/O Log Reads Average Latency.
2/25/2015 1:35:42 PM Instance3664.8 has 15.7 for I/O Database Reads Average Latency.
2/25/2015 1:35:42 PM Instance3664.8 has 0.1 for I/O Log Writes Average Latency.
2/25/2015 1:35:42 PM Instance3664.8 has 0.1 for I/O Log Reads Average Latency.
2/25/2015 1:35:42 PM Instance3664.9 has 15.5 for I/O Database Reads Average Latency.
2/25/2015 1:35:42 PM Instance3664.9 has 0.1 for I/O Log Writes Average Latency.
2/25/2015 1:35:42 PM Instance3664.9 has 0.1 for I/O Log Reads Average Latency.
2/25/2015 1:35:42 PM Instance3664.10 has 15.7 for I/O Database Reads Average Latency.
2/25/2015 1:35:42 PM Instance3664.10 has 0.2 for I/O Log Writes Average Latency.
2/25/2015 1:35:42 PM Instance3664.10 has 0.2 for I/O Log Reads Average Latency.
2/25/2015 1:35:42 PM Test has 0 Maximum Database Page Fault Stalls/sec.
2/25/2015 1:35:42 PM The test has 0 Database Page Fault Stalls/sec samples higher than 0.
2/25/2015 1:35:42 PM C:\Aiith\ESRP Runs\EXCH2\Soft Recovery\Performance 2015 2 25 11 24 33.xml has 520 samples queried.
2/25/2015 1:35:42 PM C:\Ajith\ESRP Runs\EXCH2\Soft Recovery\Performance 2015 2 25 11 24 33.html was saved.
2/25/2015 1:35:43 PM Performance logging started (interval: 4000 ms).
2/25/2015 1:35:43 PM Recovering databases

2/25/2015 1:59:05 PM Performance logging has ended.	
2/25/2015 1:59:05 PM Instance3664.1 (1368.3761193), Instance3664.2 (1356.7889787), Instance3664.3 (1395.4351006), Instance3664.4 (1378.9082173), Instance3664.5 (1395.4351006)), Instance3664.6 (1402.1285273), Instance3664.7 (1388.7271552), Instance3664.8
(1402.1285273), Instance3664.9 (1393.3693988) and Instance3664.10 (1373.7821916)	Activate Windows
2/25/2015 1:59:06 PM C:\Alith\ESRP Runs\EXCH2\Soft Recovery\SoftRecovery 2015 2 25 13 35 42.blg has 347 samples.	Go to System in Control Panel to activate Windows:
2/25/2015 1:59:06 PM Creating test report	